

Cisco UCS S3260 Storage Server

CISCO SYSTEMS 170 WEST TASMAN DR. SAN JOSE, CA, 95134 WWW.CISCO.COM **PUBLICATION HISTORY**

REV D.27 JUNE 14, 2024

CONTENTS

OVERVIEW	3
DETAILED VIEWS	6
BASE SERVER STANDARD CAPABILITIES and FEATURES	9
CONFIGURING the SERVER	
STEP 1 VERIFY SERVER SKU	
STEP 2 SELECT SERVER NODE	
STEP 3 SELECT SYSTEM I/O CONTROLLER	
STEP 4 SELECT I/O EXPANDER (OPTIONAL)	
STEP 5 SELECT HARD DISK DRIVE (HDD) MULTIPACKS	
STEP 6 SELECT HARD DISK DRIVES (HDDs) or SOLID STATE DRIVES (SSDS)	38
STEP 7 SELECT BOOT DRIVES (OPTIONAL)	1 0
STEP 8 SELECT DISK EXPANSION TRAY AND DRIVES (OPTIONAL)	
STEP 9 SELECT NIC MODE (OPTIONAL)	
STEP 10 SELECT POWER SUPPLY	
STEP 11 SELECT POWER CORD(s)	
STEP 12 SELECT REVERSIBLE CABLE MANAGEMENT ARM (OPTIONAL)	
STEP 13 SELECT A KVM CABLE	
STEP 14 SELECT OPERATING SYSTEM AND VALUE-ADDED SOFTWARE	
STEP 15 SELECT OPERATING SYSTEM MEDIA KIT	
STEP 16 SELECT SERVICE and SUPPORT LEVEL	
OPTIONAL STEP - ORDER RACK(s) 5	
OPTIONAL STEP - ORDER PDU 5	9
SUPPLEMENTAL MATERIAL	0
SPARE PARTS	8
UPGRADING OR REPLACING CPUS	
UPGRADING OR REPLACING MEMORY	
DISCONTINUED EOS/EOL PRODUCTS	
TECHNICAL SPECIFICATIONS 8	. 1

OVERVIEW

The Cisco UCS S3260 Storage Server is a modular storage server with dual M5 server nodes and is optimized for large datasets used in environments such as big data, cloud, object storage, video surveillance, and content delivery.

The UCS S3260 server helps you achieve the highest levels of data availability and performance. With dual-node capability that is based on the 2nd Gen Intel® Xeon® Scalable processors, the server features up to 1080 TB of local storage in a compact 4-Rack-Unit (4RU) form factor. The drives can be configured with enterprise-class Redundant Array of Independent Disks (RAID) redundancy or with a pass-through Host Bus Adapter (HBA) controller. Network connectivity is provided up to 100G Cisco VIC or third-party adapters, with expanded unified I/O capabilities for data migration between Network-Attached Storage (NAS) and SAN environments. This storage-optimized server comfortably fits in a standard 32-inch-depth rack, such as the Cisco® R42610 Rack.

The Cisco UCS S3260 chassis is a modular architecture consisting of the following modules:

- (1) Base Chassis: contains eight redundant, hot-pluggable fans, and a rail kit.
- (2) Server Node: one or two UCS-S3260 M5 server nodes.
 - Each S3260 M5 server node has up to two 2nd Generation Intel® Xeon® Scalable CPUs, up to 14, 2933-MHz DDR4 DIMM or DC Persistent Memory (PMem) memory slots (with One slot per CPU for App Direct Mode and 2 per CPU for Memory mode), a dual-chip passthrough controller or a dual-chip RAID controller with dual 2 GB cache and up to two 7 mm NVMe SSDs.
- (3) System I/O Controller (SIOC): one or two SIOCs with choice of:
 - Onboard Cisco UCS Virtual Interface Card 1300 platform and 2 x 40-Gbps Quad Small Form-factor Pluggable (QSFP) ports (160 Gbps of throughput), or
 - PCIe slot based with choice of Cisco UCS VIC 1455 Quad Port 10/25G, Cisco UCS VIC 1495 Dual Port 100G, or third-party Ethernet and FC Adapters.

(4) Memory:

- The M5 server node accommodates seven DIMM slots per CPU. Each slot allows 16-, 32-, 64-, or 128-GB DIMM capacities.
- There is one Intel® Optane™ Persistent Memory (PMem) ready slot per CPU that also allows 256-GB or 512-GB PMem capacities.
- PMem Mode options:
 - App direct mode: All seven DIMM slots per CPU can be populated with DIMMs, or one PMem per CPU1 can be populated in slot A2 and one PMem for CPU2 can be populated in slot G2, with the remaining six slots per CPU being populated with DIMMs.
 - Memory Mode: All seven DIMM slots per CPU can be populated with DIMMs, or two PMem per CPU1 can be populated in slot C1 & F1 and two PMem for CPU2 can be populated in slot J1&M1, A2&G2 blank with the remaining slots per CPU being populated with DIMMs. (Note: Only 256 GB is qualified for Memory Mode)
- With PMem, both App Direct mode and Memory Mode are supported.

- (5) Hard Drives: Up to 56 top-loading Large Form Factor (LFF) HDDs of 4 TB, 6 TB, 8 TB, 10, 12 TB, 14 TB, 16TB and 18 TB capacities.
- (6) Solid State Drives: Optionally up to 28 SSDs of 400 GB, 800 GB, 1.6 TB, and 3.2 TB capacities.
- (7) Solid-State Boot Drives: up to two SSD boot drives per server node.
- **(8) Optional Drive Expansion Node:** Up to four Large Form Factor (LFF) 3.5-in. drives in a choice of capacities (2-, 4-, 6-, 8-, 10-, 12-TB, 14-TB, 16-TB or 18-TB).
- (9) I/O Expansion Module: dual x8 Peripheral Component Interconnect Express (PCIe) half-height, half-width slots for third-party add-in cards.



NOTE: The I/O Expander is available with the M5 server node and is placed in server bay 1.


The enterprise-class Cisco UCS S3260 storage server extends the capabilities of Cisco's Unified Computing System portfolio. See *Figure 1 on page 5*.

Figure 1 Cisco UCS S3260 Storage Server

Front View



Rear View

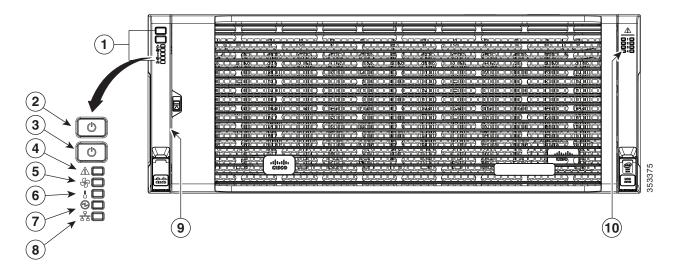


DETAILED VIEWS

Chassis Front View

Figure 2 shows the Cisco UCS S3260 storage server.

Figure 2 Chassis Front View



1	Operations panel	6	Temperature status LED
2	System power button/LED	7 Power supply status LED	
3	System unit identification button/LED	8	Network link activity LED
4	4 System status LED 9		Pull-out asset tag (not visible under front bezel)
5	Fan status LED	10	Internal-drive status LEDs

Chassis Rear View

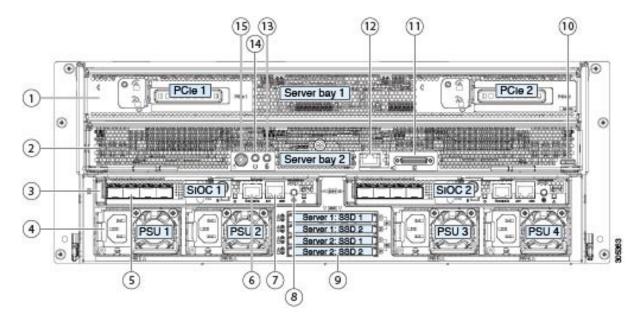


NOTE: There are several combinations of how to populate the S3260 server with Server Nodes, I/O Expanders, Disk Expansion Trays, and SIOCs, as follows:

- One S3260 M5 Server Node in server node bay 1, with one or two SIOCs (SIOC1 is mandatory, SIOC2 is optional), or
- Two S3260 M5 Server Nodes (one in each server bay), with SIOC1 and SIOC2, or
- One S3260 M5 Server node in bay 1 and a drive expansion tray containing 4x 3.5-in. HDD drives in server node bay 2, or
- One S3260 M5 Server node in server node bay 2 and I/O expander in server node bay 1, with SIOC2.

Figure 3 shows the external features of the rear of the chassis with an S3260 M5 server node and I/O expander installed. Again, many combinations are possible.

Figure 3 Chassis Rear View (\$3260 M5 Server Node in Server Bay 2, One I/O Expander in Server Bay 1, and Version 03 SIOCs installed)



- 1 Server bay 1
 - Optional I/O Expander (as shown), or
 - Optional Server Node

- Solid state boot drive bays (up to four 2.5-inch SAS SSDs)
 - SSDs in Server 1 bays 1 and 2 (upper two bays) require a server node in server bay 1
 - SSDs in Server 2 bays 1 and 2 (lower two bays) require a server node in server bay 2

2	Server bay 2	10	S3260 M5 server node label (M5 SVRN)
	■ Optional Server Node, or		
	■ Optional Disk Expansion Tray		
3	System I/O Controller (SIOC) (Version 03 SIOCs are shown)	11	KVM console connector (one on each server node)
	SIOC 1 is required if you have a server node in server bay 1		Used with a KVM cable that provides two USB, one VGA, and one serial connector.
	SIOC 2 is required if you have a server node in server bay 2		
4	Power supplies (four, redundant as 3+1)	12	1 Gb Ethernet dedicated management port (RJ-45)
5	QSFP ports (four on each SIOC)	13	Server node unit identification button/LED
	When using the SIOC Version 03 (as shown), the ports vary, depending on which adapter card is installed.		
6	Chassis Management Controller (CMC) debug firmware utility port (one each SIOC)	14	Server node power button
7	10/100/1000 dedicated management port, RJ-45 connector (one each SIOC	15	Server node reset button (resets the chipset in the server node)
8	Not used at this time	16	

BASE SERVER STANDARD CAPABILITIES and FEATURES

Table 1 lists the capabilities and features of the base server. Details about how to configure the server for a particular feature or capability (for example, number of processors, disk drives, or amount of memory) are provided in **CONFIGURING the SERVER**, **page 11**.

Table 1 Capabilities and Features

Capability/Feature	Description
Chassis	Four rack unit (4RU) chassis
Server Node	One or two M5 server nodes plug into the back of the chassis
	■ 2 nd Generation Intel® Xeon® Scalable CPUs
	■ Up to fourteen 2933 DDR4 DIMMs (can be mixed with up to two PMem)
	■ Up to two 7 mm NVMe drives
	■ Choice of Storage Controller
	 Dual-Chip RAID with 2 GB Cache for each chip, or
	Dual-Chip Pass-Through
	■ One 1G Host Management Port
	■ One KVM console connector
System I/O Controller	The system can have one or two system I/O Controllers (SIOC). The SIOCs provide data and management connectivity.
	■ Management
	One 10/100/1000 Ethernet dedicated management port per SIOC
	■ Data
	 SIOC with embedded VIC 1300 Series with dual Port 40Gb QSFP+ ports each, or
	 SIOC with PCIe Adapter for VIC 1400 or 3rd Party Ethernet and Fiber Channel Adapters.

Capability/Feature	Description
Drives	All drives are hot-pluggable, with no preconditioning required.
	Top Load Hot Plug Drives
	■ Up to 56 3.5-inch Large Form Factor (LFF) 7.2K RPM NL-SAS drives, in 2 TB, 4 TB, 6 TB, 8T B, 10 TB, 12 TB, 14 TB, 16TB and 18 TB capacities.
	■ Up to 28 SAS SSD in 3.5 inch carriers (included with each drive), choice of 3WPD and 10WPD SSDs
	Note: The maximum total of HDDs and SSDs is 56.
	Rear Load Hot Plug Large Form Factor Hard Drives
	■ Rear Disk Expansion Tray
	 Up to four 3.5-inch LFF 7.2K RPM NL-SAS drives, in 2 TB, 4 TB, 6 TB, 8 TB, 10 TB, 12 TB, 14 TB, 16TB and 18 TB capacities.
	■ Rear Boot Drives
	 Up to two rear boot drives (SATA 1WPD SSDs) per server node, in 240 GB, 480 GB, and 1.6 TB capacities.
	Server Node NVMe Drives
	■ A server node can accommodate up to two NVMe drives.
	SIOC Drives
	■ An SIOC can accommodate up to one NVMe drive.
I/O Expander	The optional I/O Expander goes in bay 1 of the chassis (upper slot). It provides two 8x PCIe Slots, and up to two 15 mm NVMe SSDs for the M5 server node.
Storage Controller	For the M5 server node, the storage controller resides on the server node. A choice of RAID and pass-through controllers supports JBOD, RAID 0, 1, 5, 6, 10, 50, and 60. Storage controllers are connected to all the drives by means of the SAS backplane
Video Interfaces	Integrated 2D graphics controller supporting up to 1600x1200 resolution
Power Supply	Four hot-swappable power supply (redundant as 3+1), with a choice of 1050W AC or DC supplies
Fans	Four hot-swappable dual fan modules that provide front-to-rear cooling for the chassis (8 fans total)
	One fan in each power supply
Front Panel	Status Indications and control buttons
Integrated Management Processor	Baseboard Management Controller (BMC) running Cisco Integrated Management Controller (CIMC) firmware, that can be accessed via the 1-GbE dedicated management port on SIOC
UCS Manager	UCSM 3.2.3 is required to manage S3260 M5 Server Node using 6200 and 6300 Fabric Interconnects
	UCSM 4.0(1) when SIOC with PCIe Adapter installed
	UCSM 4.0(4x) supports App Direct Mode and memory mode (see <i>Table 7 on page</i> 16)
	Note: Connectivity with FI 6324 not supported at this time

CONFIGURING the SERVER

Follow these steps to configure the Cisco UCS S3260 Storage Server:

- STEP 1 VERIFY SERVER SKU, page 12
- STEP 2 SELECT SERVER NODE, page 13
- STEP 3 SELECT SYSTEM I/O CONTROLLER, page 20
- STEP 4 SELECT I/O EXPANDER (OPTIONAL), page 27
- STEP 5 SELECT HARD DISK DRIVE (HDD) MULTIPACKS, page 29
- STEP 6 SELECT HARD DISK DRIVES (HDDs) or SOLID STATE DRIVES (SSDS), page 37
- STEP 7 SELECT BOOT DRIVES (OPTIONAL), page 39
- STEP 8 SELECT DISK EXPANSION TRAY AND DRIVES (OPTIONAL), page 40
- STEP 9 SELECT NIC MODE (OPTIONAL), page 43
- STEP 10 SELECT POWER SUPPLY, page 44
- STEP 11 SELECT POWER CORD(s), page 45
- STEP 12 SELECT REVERSIBLE CABLE MANAGEMENT ARM (OPTIONAL), page 48
- STEP 13 SELECT A KVM CABLE, page 49
- STEP 14 SELECT OPERATING SYSTEM AND VALUE-ADDED SOFTWARE, page 50
- STEP 15 SELECT OPERATING SYSTEM MEDIA KIT, page 52
- STEP 16 SELECT SERVICE and SUPPORT LEVEL, page 53
- SUPPLEMENTAL MATERIAL, page 58



NOTE: To configure the server online, create an estimate at the following link:

https://apps.cisco.com/ccw/cpc/guest/content/ucsContentMain/ucsHome

STEP 1 VERIFY SERVER SKU

Select the base server product ID (PID) from *Table 2*.

Table 2 PID of the Cisco UCS S3260 Base Server

Product ID (PID)	Description
UCSS-S3260	Cisco UCS S3260 Storage Server, one rail kit, and bezel.

The Cisco UCS S3260 Storage Server:

■ Does not include internal storage drives, system I/O controller, power supplies, or server node (no CPU, memory, or storage controller).



NOTE: Use the steps on the following pages to configure the server with the components that you want to include.

STEP 2 SELECT SERVER NODE

S3260 M5 Server Node (with 2nd Generation Intel® Xeon® Scalable CPUs)

Server Node Base PIDs

This server node is configurable. Choose a base PID for the S3260 M5 server node from Table 3.

Table 3 UCS C3260 M5 Server Node Base PIDs

Product ID (PID)	Description
UCS-S3260-M5SRB	UCS S3260 M5 Server Node for Intel Scalable CPUs
UCS-S3260-M5SRB-U	UCS S3260 M5 Server Node with no CPU or memory
UCS-S3260-M5SBI-U	UCS S3260 M5 Server Node with I/O Expander configurable



NOTE: Due to different RAID Connectivity to common back plane, mixing Server Nodes in the same S3260 Chassis(M3, M4, M5) is not allowed.

Use the following tables to choose options for the S3260 M5 server node

CPU

■ Choose two CPUs from *Table 4*.

Table 4 CPUs

Product ID (PID)	Description	Processor Type/Workload	
Cisco Recommen	ded CPUs		
UCS-CPU-I6230R	Intel 6230R 2.1GHz/150W 26C/35.75MB DDR4 2933MHz	Virtual Server Infrastructure, Data Protection, Big Data, Splunk, Microsoft AzureStack	
UCS-CPU-16230	Intel 6230 2.1GHz/125W 20C/27.50MB DCP DDR4 2933 MHz	Big Data, Virtualization	
UCS-CPU-I5220	Intel 5220 2.2-GHz/125W 18C/24.75 MB 3DX DDR4 2666 MHz	HCI	
UCS-CPU-I5220R	Intel 5220R 2.2GHz/125W 18C/24.75MB DCP DDR4 2666MHz	Virtual Server Infrastructure, Splunk, Microsoft Azure Stack	
UCS-CPU-I5218R	Intel 5218R 2.2GHz/125W 20C/27.5MB DDR4 2667MHz	Virtual Server Infrastructure, Data Protection, Big Data, Splunk, Scale-out Object Storage, Microsoft AzureStack	

Table 4 CPUs (continued)

Product ID (PID)	Description	Processor Type/Workload
UCS-CPU-I4216	Intel 4216 2.1GHz/100W 16C/22MB DDR4 2400MHz	Data Protection, Scale Out Storage
UCS-CPU-I4214	Intel 4214 2.2-GHz/85W 12C/16.75 MB DDR4 2400MHz	Data Protection, Scale Out Storage
UCS-CPU-I4214R	Intel 4214R 2.4GHz/100W 12C/16.50MB DDR4 2400MHz	Data Protection, Splunk, Scale-out Object Storage, Microsoft AzureStack
UCS-CPU-I4210R	Intel 4210R 2.4GHz/100W 10C/13.75MB DDR4 2400MHz	Virtual Server Infrastructure, Data Protection, Big Data, Splunk
UCS-CPU-I4210	Intel 4210 2.2GHz/85W 10C/13.75MB DDR4 2400MHz	Virtualization, Big Data, Splunk
6000 Series Proc	essor	
UCS-CPU-I6240	Intel 6240 2.6GHz/150W 18C/24.75MB 3DX DDR4 2933 MHz	2 nd Gen Intel® Xeon®
UCS-CPU-I6230R	Intel 6230R 2.1GHz/150W 26C/35.75MB DDR4 2933MHz	2 nd Gen Intel® Xeon®
UCS-CPU-I6226R	Intel 6226R 2.9GHz/150W 16C/22MB DDR4 2933MHz	2 nd Gen Intel® Xeon®
UCS-CPU-I6222V	Intel 6222V 1.8GHz/115W 20C/ 27.5MB DCP DDR4 2400 MHz	2 nd Gen Intel® Xeon®
UCS-CPU-I6230	Intel 6230 2.1GHz/125W 20C/27.50MB DCP DDR4 2933 MHz	2 nd Gen Intel® Xeon®
5000 Series Proc	essor	
UCS-CPU-I5220R	Intel 5220R 2.2GHz/125W 18C/24.75MB DCP DDR4 2666MHz	2 nd Gen Intel® Xeon®
UCS-CPU-I5220	Intel 5220 2.2-GHz/125W 18C/24.75 MB 3DX DDR4 2666 MHz	2 nd Gen Intel® Xeon®
UCS-CPU-I5218R	Intel 5218R 2.2GHz/125W 20C/27.5MB DDR4 2667MHz	2 nd Gen Intel® Xeon®
4000 Series Proc	essor ¹	
UCS-CPU-I4216	Intel 4216 2.1GHz/100W 16C/22MB DDR4 2400MHz	2 nd Gen Intel® Xeon®
UCS-CPU-I4214R	Intel 4214R 2.4GHz/100W 12C/16.50MB DDR4 2400MHz	2 nd Gen Intel® Xeon®
UCS-CPU-I4214	Intel 4214 2.2-GHz/85W 12C/16.75 MB DDR4 2400MHz	2 nd Gen Intel® Xeon®
UCS-CPU-I4210R	Intel 4210R 2.4GHz/100W 10C/13.75MB DDR4 2400MHz	2 nd Gen Intel® Xeon®
UCS-CPU-I4210	Intel 4210 2.2GHz/85W 10C/13.75MB DDR4 2400MHz	2 nd Gen Intel® Xeon®

Notes

1. 4000 series CPUs are not supported with DC Persistent Memory (PMem).

MEMORY

Choose memory from *Table 5*. The available memory for the S3260 is as follows:

- Clock speed: Up to 2933 MHz; See available CPUs and their associated DDR4 DIMM maximum clock support in *Table 4*.
- Rank per DIMM: 1, 2, 4, or 8Operational voltage: 1.2 V
- Registered ECC DDR4 DIMMS (RDIMMs), Load-reduced DIMMs (LRDIMMs), or Intel® Optane™ Persistent Memory Modules (PMem)
- For App direct mode If you are using PMem, select identical PMem (one per CPU), and 6 identical DIMMs per CPU from *Table 5*.
- For memory mode, If you are using PMem, select 2 identical PMem per CPU, and 4 identical DIMMs per CPU from *Table 5*.

Table 5 Available DDR4 DIMMs

Product ID (PID)	PID Description	Voltage	Ranks /DIMM
UCS-ML-256G8RW ¹	256 GB DDR4-3200MHz LRDIMM 8Rx4 (16Gb) (3DS)	1.2 V	8
UCS-ML-128G4RW ¹	128 GB DDR4-3200MHz LRDIMM 4Rx4 (16Gb) (non-3DS)	1.2 V	4
UCS-MR-X64G2RW ¹	64 GB DDR4-3200MHz RDIMM 2Rx4 (16Gb)	1.2 V	2
UCS-MR-X32G2RW ¹	32 GB DDR4-3200MHz RDIMM 2Rx4 (8Gb)	1.2 V	2
UCS-MR-X16G1RW ¹	16 GB DDR4-3200MHz RDIMM 1Rx4 (8Gb)	1.2 V	1
Intel® Optane™ Persist	ent Memory Product	l .	l .
UCS-MP-256GS-A0	Intel® Optane™ Persistent Memory, 256GB, 2666 MHz		
UCS-MP-512GS-A0	Intel® Optane™ Persistent Memory, 512GB, 2666 MHz		
Intel® Optane™ Persist	ent Memory Product Operational Modes	, , , , , , , , , , , , , , , , , , ,	
UCS-DCPMM-AD	App Direct Mode		
UCS-DCPMM-MM	Memory Mode		
Memory Mirroring Opt	ion		
N01-MMIRROR	Memory mirroring option		

Notes

System Speed

Memory will operate at the maximum speed of the Intel Xeon Scalable processor memory controller, ranging from 2133 MHz to 2933 MHz for M5 servers. Check CPU specifications for supported speeds



NOTE: Detailed mixing DIMM configurations are described in Cisco UCS Cisco UCS C220/C240/B200 M5 Memory Guide

^{1.} DDR4-3200MHz replacement part numbers will operate at the maximum speed of the Intel 2nd generation Xeon Scalable processor memory interface, ranging from 2133 MHz to 2933 MHz.

Memory Modes

See *Table 6* for the PMem memory modes.

Table 6 Intel® Optane™ Persistent Memory Modes

Intel® Optane™ Persistent Memory				
App Direct Mode:	PMem operates as a solid-state disk storage device. Data is saved and is non-volatile. Both PMem and DIMM capacity counts towards CPU tiering (both PMem and DIMM capacities count towards the CPU capacity limit)			
Memory Mode:1	PMem operates as a 100% memory module. Data is volatile and DRAM acts as a cache for PMem. Only PMem capacity counts towards CPU tiering (only the PMem capacity counts towards the CPU capacity limit). This is the factory default mode.			

Notes

See *Table 7* for how to populate combinations of DIMMs and PMem.



NOTE: *Table 7* shows how DIMMs and PMem are populated for the App Direct PMem operational mode and memory mode. UCSM 4.0(4x) supports App Direct mode and memory mode.

Table 7 2nd Generation Intel® Xeon® CPU DIMM1 and PMem2 Physical Configuration

App Direct Mode

DIMM to PMem Count	CPU 1						
		iMC1					
•	Channel 2	Channel 1	Channel 0	Channel 2	Channel 1	Channel 0	
	F1	E1	D1	C1	B1	A2	A1
6 to 1	DIMM	DIMM	DIMM	DIMM	DIMM	PMem	DIMM
DIMM to PMem Count	CPU 2						
	iMC1 iMC0						
	Channel 2 Channel 1 Channel 0 Channel 2 Channel 1 Channel			nel 0			
	M1	L1	K1	J1	H1	G2	G1
6 to 1	DIMM	DIMM	DIMM	DIMM	DIMM	PMem	DIMM

^{1.} For Memory Mode, Only 256GB PMem is qualified for memory mode on S3260 now, 128GB and 512GB are not qualified.

Table 7 2nd Generation Intel® Xeon® CPU DIMM1 and PMem2 Physical Configuration

Memory Mode

DIMM to PMem Count	CPU 1						
	iMC1 iMC0						
	Channel 2 Channel 1 Channel 0 Channel 2 Channel 1		Channel 0				
	F1	E1	D1	C1	B1	A2	A 1
4 to 2	PMem	DIMM	DIMM	PMem	DIMM	Blank	DIMM
DIMM to PMem Count		CPU 2					
		iMC1 iMC0					
	Channel 2	Channel 1	Channel 0	Channel 2	Channel 1	Chan	nel 0
	M1	L1	K1	J1	H1	G2	G1
4 to 2	PMem	DIMM	DIMM	PMem	DIMM	Blank	DIMM

Notes

- 1. When using PMem, for the App direct mode you must populate 12 identical DIMMs (6 per CPU) and for Memory mode you must populate 8 identical DIMMs (4 per CPU).
- 2. All systems must be fully populated with two CPUs when using PMem at this time.
 - A2/G2 requires both PMem to be populated
 - If using the A2/G2 configuration, only App Direct mode is supported
 - If using the F1/C1/M1/J1, only the Memory Mode is supported.
 - F1/C1/M1/J1 requires all (4) PMem to be populated

STORAGE CONTROLLER

■ Choose a storage controller from *Table 8*.

Table 8 Storage Controller

Product ID (PID)	Description
UCS-S3260-DHBA	UCS S3260 Dual Pass Through Controller based on Broadcom IT Firmware
UCS-S3260-DRAID	UCS S3260 Dual Raid Controller based on Broadcom 3316 2G ROC



NOTE: The UCS-S3260-DRAID RAID controller is a dual-chip controller with 2G flash-backed write cache for each controller. This controller supports JBOD and RAID levels 0, 1, 5, 6, 10, 50, and 60

TPM

■ Choose an optional Trusted Platform Module (TPM) from *Table 9*.

Table 9 TPM

Product ID (PID)	Description
UCSX-TPM2-001	Trusted Platform Module 1.2 for UCS (SPI-based)
UCSX-TPM2-002B	Trusted Platform Module2.0 M5 UCS svr (FIPS 140-2 Compliant)
UCSX-TPM2-002	Trusted Platform Module 2.0 for UCS servers

DRIVES

■ Choose up to two NVMe drives from *Table 10*.

Table 10 Storage Drive

Product ID (PID)	Description	
UCS-S3260-NVMW19T	1.9TB 2.5in U.2 WD SN640 NVMe Med. Perf. Value Endurance	
UCS-S3260-NVMW64T	6.4TB 2.5in U.2 WD SN640 NVMe Med. Perf. High Endurance	
UCS-S3260-NVMM64T	6.4TB 2.5" Micron 7450 NVMe High Perf High Endurance S3260	
UCS-S3260-NVMM76T	7.6TB 2.5" Micron 7450 NVMe High Perf Med Endurance S3260	
UCS-S3260-NVMM38T	3.8TB 2.5" Micron 7450 NVMe High Perf Med Endurance S3260	
UCS-S3260-NVMM19T	1.9TB 2.5" Micron 7450 NVMe High Perf Med Endurance S3260	



NOTE: The NVMe drives are not in a sled. The sled (PID = UCS-S3260-NVMSLD1) is auto structured when an NVMe drive is selected. Each sled can host up to two NVMe drives

Approved Configurations

- The following configurations are valid in the S3260 chassis:
 - One S3260 M5 Server Node in server node bay 1, with one or two SIOCs (SIOC1 is mandatory), or
 - Two S3260 M5 Server Nodes (one in each server bay), with SIOC1 and SIOC2, or
 - One S3260 M5 Server node in bay 1 and a drive expansion tray containing 4x 3.5-in.
 HDD drives in server node bay 2, or

One S3260 M5 Server node in server node bay 2 and I/O expander in server node bay
 1, with SIOC2.



NOTE: Requires Cisco IMC SW 3.1(3) and UCSM 3.2(3)

STEP 3 SELECT SYSTEM I/O CONTROLLER

There are two types of System I/O Controllers available:

- One with the Embedded VIC 1300, or
- One that can be configured with a PCle adapter.

Select one SIOC from Table 11.

Table 11 System I/O Controller PID

Product ID (PID)	Description	
UCSC-C3260-SIOC	SIOC with VIC 1300 included	
UCS-S3260-PCISIOC	SIOC with a x8 low profile PCIe slot and up to two NVMe slots. You can select one PCIe adapter from <i>Table 12 on page 21</i> and up to two NVMe drives from <i>Table 13 on page 22</i> .	



NOTE: Either of the two above System I/O Controller has a 1-GbE dedicated management port to access CIMC and BMC.

Approved Configurations

- Select one or two SIOCs.
- Each server node requires a single SIOC
 - The top server node (node 1) connects with the left SIOC as viewed from the rear of the chassis.
 - The bottom server node (node 2) connects with the right SIOC (as viewed from the rear of the chassis.



NOTE: When an I/O Expander is selected, the server node is placed in bay 2, and therefore the active SIOC is located in the right-hand slot (SIOC2)

- In a single server node, two SIOCs are allowed. This configuration requires Cisco IMC software 3.0(3) and UCSM release 3.1(3) or later.
- With two server nodes in the configuration, the I/O path on each slot is dedicated to that server node.
- Do not mix the VIC 1300 SIOC with the PCIe SIOC.

PCIe SIOC CONFIGURATIONS

- For list of supported optics and cables for VIC 1455, VIC 1495 refer to VIC 1400 series data sheet at the following links:—
 - https://www.cisco.com/c/en/us/products/collateral/interfaces-modules/unified-computing-system-adapters/datasheet-c78-741130.html

Select one PCIe adapter per SIOC from Table 12.

Table 12 SIOC PCIe Adapters

Product ID(PID)	Description
Ethernet Cards	
UCSC-PCIE-C25Q-04	Cisco UCS VIC 1455 Quad Port 10/25G SFP28 CNA PCIE
UCSC-PCIE-C100-04	Cisco UCS VIC 1495 Dual Port 100G QSFP28 CNA PCIe
UCSC-PCIE-IRJ45	Intel i350 Quad Port 1Gb Adapter
N2XX-AIPCI01	Intel X520 Dual Port 10Gb SFP+ Adapter
UCSC-P-M5D100GF	Mellanox CX-5 MCX516A-CDAT 2x100GbE QSFP PCIe NIC
UCSC-PCIE-ID40GF	Intel XL710 Dual Port 40G QSFP+ NIC
UCSC-PCIE-QD40GF	Qlogic QL45412H Dual Port 40G NIC
UCSC-PCIE-ID40GF	Intel XL710 Dual Port 40G QSFP+ NIC
UCSC-PCIE-ID25GF	Intel XXV710-DA2 10 Dual Port 25G NIC
UCSC-PCIE-ID10GC	Intel X550-T2 Dual Port 10GBase-T NIC
UCSC-PCIE-IQ10GF	Intel X710 Quad Port 10G SFP+ NIC
FC Cards	
UCSC-PCIE-QD16GF	Qlogic QLE2692 Dual Port 16G FC HBA
Storage Controller	
UCSC-9400-8E	Cisco 12G 9400-8e 12G SAS HBA for external JBOD attach

Select up to two 7 mm NVMe drives per SIOC from *Table 13*. These NVMe drives are the same as the drives available for the M5 sever node, but the drive sleds are different.

- In a single server node configuration, a maximum of 1 NVMe drives is allowed per SIOC.
- In a dual server node configuration, a maximum of 2 NVMe drives are allowed per SIOC. Please see *Figure 4* below for illustration of the system connectivity and labeling.

Figure 4 NVMe SSD Connectivity in Version 03 SIOC (UCS-S3260-PCISIOC)

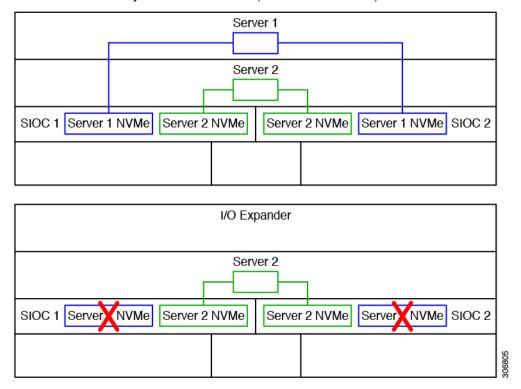


Table 13 NVMe Drives

Product ID (PID)	Description
UCS-S3260-NVMW19T	1.9TB 2.5in U.2 WD SN640 NVMe Med. Perf. Value Endurance
UCS-S3260-NVMW64T	6.4TB 2.5in U.2 WD SN640 NVMe Med. Perf. High Endurance
UCS-S3260-NVMM64T	6.4TB 2.5" Micron 7450 NVMe High Perf High Endurance S3260
UCS-S3260-NVMM76T	7.6TB 2.5" Micron 7450 NVMe High Perf Med Endurance S3260
UCS-S3260-NVMM38T	3.8TB 2.5" Micron 7450 NVMe High Perf Med Endurance S3260
UCS-S3260-NVMM19T	1.9TB 2.5" Micron 7450 NVMe High Perf Med Endurance S3260



NOTE: The NVMe drives are not in a sled. The sled (PID = UCS-S3260-NVMSLD2) is auto structured when an NVMe is selected. Each sled can host up to two NVMe drives.

VIC 1300 SIOC CONFIGURATIONS

These optics and cables have been tested for compatibility and are approved for use with Ethernet Network Adapter (as of the time of this publication). For the latest update, check the and consult Cisco Compatibility Matrix at https://tmgmatrix.cisco.com.

Select an appropriate SIOC transceiver or SFP cable for the VIC 1300 from Table 14.

Table 14 SIOC Optical Transceivers and SFP Cables

Optical Transceiver and SFP Cable PIDs	Description	Rate
CVR-QSFP-SFP10G	QSFP to SFP10G adapter	
SFP-10G-SR	10GBASE-SR SFP Module	
SFP-H10GB-CU1M	10GBASE-CU SFP+ Cable 1 Meter	
SFP-H10GB-CU3M	10GBASE-CU SFP+ Cable 3 Meter	10 Gbps ¹
SFP-H10GB-CU5M	10GBASE-CU SFP+ Cable 5 Meter	
SFP-H10GB-ACU7M	Active Twinax cable assembly, 7m	
SFP-H10GB-ACU10M	Active Twinax cable assembly, 10m	
QSFP-40G-SR4	40GBASE-SR4 QSFP Transceiver Module with MPO Connector	
QSFP-H40G-ACU7M	40GBASE-CR4 Active Copper Cable, 7m	
QSFP-H40G-ACU10M	2SFP-H40G-ACU10M 40GBASE-CR4 Active Copper Cable, 10m	
QSFP-4SFP10G-CU1M	QSFP to 4xSFP10G Passive Copper Splitter Cable, 1m	
QSFP-4SFP10G-CU3M	FP10G-CU3M QSFP to 4xSFP10G Passive Copper Splitter Cable, 3m	
QSFP-4X10G-AC7M	QSFP to 4xSFP10G Active Copper Splitter Cable, 7m	
QSFP-4X10G-AC10M	QSFP to 4xSFP10G Active Copper Splitter Cable, 10m	

Notes

1. In order to use a 10 Gbps SFP transceiver or cable, you must first install a QSFP to SFP 10G adapter (PID CVR-QSFP-SFP10G) in the SIOC QSFP port.



NOTE: *Table 14* lists all the qualified components that are not available in the online ordering tool and can be ordered as spares.

ORDER OPTIONAL PCIe OPTION CARD ACCESSORIES

- For list of supported optics and cables for VIC 1455, VIC 1495 refer to VIC 1400 series data sheet at the following links:—
 - https://www.cisco.com/c/en/us/products/collateral/interfaces-modules/unified-computing-system-adapters/datasheet-c78-741130.html

Select

■ NIC Interoperability with Cisco Cables/Optics. (Table 14.0 to 14.0.c)

Table 15.0 10G NIC Interoperability with Cables/Optics

Cisco Product ID (PID)	UCSC- PCIE-IQ10GF		
Cisco Direct Attach Cables (DAC)			
SFP-H10GB-CU1M	✓		
SFP-H10GB-CU3M	✓		
SFP-H10GB-CU5M	✓		
SFP-H10GB-ACU7M	✓ ·		
SFP-H10GB-ACU10M	✓		
SFP-10G-AOC1M	✓		
SFP-10G-AOC2M	✓		
SFP-10G-AOC3M	✓		
SFP-10G-AOC5M	✓		
SFP-10G-AOC7M	✓		
SFP-10G-AOC10M	✓		
Cisco Optical Transceivers			
SFP-10G-SR	✓		
SFP-10G-SR-S	✓		
SFP-10G-LR	✓		
SFP-10G-LR-S	✓		

Table 15.0.a 25G NIC Interoperability with Cables/Optics

Cisco Product ID (PID)	UCSC-PCIE-ID25GF		
Cisco Direct Attach Cables (DAC)			
SFP-H10GB-CU1M	✓		

Table 15.0.a 25G NIC Interoperability with Cables/Optics

Cisco Product ID (PID)	UCSC-PCIE-ID25GF
SFP-H10GB-CU3M	✓
SFP-H10GB-CU5M	✓
SFP-H10GB-ACU7M	✓ ·
SFP-H10GB-ACU10M	✓ ·
SFP-10G-AOC1M	✓
SFP-10G-AOC2M	✓
SFP-10G-AOC3M	✓
SFP-10G-AOC5M	✓
SFP-10G-AOC7M	✓
SFP-10G-AOC10M	✓
SFP-25G-AOC1M	✓ ·
SFP-25G-AOC2M	✓
SFP-25G-AOC3M	✓
SFP-25G-AOC4M	✓
SFP-25G-AOC5M	✓
SFP-25G-AOC7M	✓
SFP-25G-AOC10M	✓
QSFP-4SFP25G-CU3M	✓
SFP-H25G-CU1M	✓
SFP-H25G-CU2M	✓
SFP-H25G-CU3M	✓
SFP-H25G-CU5M	✓
Cisco Optical Transceivers	
SFP-10G-SR	✓
SFP-10G-SR-S	✓
SFP-10G-LR	✓
SFP-10G-LR-S	✓ ·
SFP-25G-SR-S	✓

Table 15.0.b 40G NIC Interoperability with Cables/Optics

Cisco Product ID (PID)	UCSC-PCIE-QD40GF	UCSC-PCIE-ID40GF		
Cisco Direct Attach Cab	Cisco Direct Attach Cables (DAC)			
QSFP-H40G-CU5M	✓	✓		
QSFP-H40G-CU3M	✓	✓		
QSFP-H40G-CU1M	✓	✓		
QSFP-H40G-ACU7M	✓	✓		
QSFP-H40G-AOC1M	✓	✓		
QSFP-H40G-AOC2M	✓	✓		
QSFP-H40G-AOC3M	✓	√		
QSFP-H40G-AOC5M	✓	✓		
QSFP-H40G-AOC7M	✓	√		
QSFP-H40G-AOC10M	✓	√		
Cisco Optical Transceivers				
QSFP-40G-SR4	✓			
QSFP-40G-SR4-S	✓	√		
QSFP-40G-SR-BD		✓		

Table 15.0.c 100G NIC Interoperability with Cables/Optics

Cisco Product ID (PID)	UCSC-P-M5D100GF				
Cisco Direct Attach Cab	Cisco Direct Attach Cables (DAC)				
QSFP-100G-AOC5M	✓				
QSFP-100G-AOC7M	✓				
QSFP-100G-AOC10M	✓				
QSFP-100G-CU3M	✓				
QSFP-100G-CU5M	✓				
Cisco Optical Transceiv	ers				
QSFP-100G-LR4-S	✓				
QSFP-100G-SR4-S	✓				
QSFP-40/100-SRBD	✓				

STEP 4 SELECT I/O EXPANDER (OPTIONAL)

■ Select an I/O Expander from *Table 16*.



NOTE: The I/O Expander has:

- Two x8 PCie half height half width slots for IO Adapters
- Slots for two 15mm NVMes for the M5 server node

Table 16 PID of the I/O Expander

Product ID (PID)	Description
UCS-S3260-IOE2	Cisco UCS S3260 IO Expander Version 2 (Table 17 & Table 18)

Select one or two PCIe modules for the I/O expander from Table 17

Table 17 Adapters for the PCIe Slots (UCS-S3260-IOE2)

Product ID (PID)	Description
Ethernet Cards	
UCSC-PCIE-IRJ45	Intel i350T4 Quad Port 1Gb copper with iSCSI NIC
N2XX-AIPCI01 ¹	Intel X520 Dual Port 10Gb SFP+ Adapter
UCSC-PCIE-ID10GC	Intel X550-T2 Dual Port 10GBase-T NIC
UCSC-PCIE-QD40GF	Qlogic QL45412H Dual Port 40G NIC
UCSC-PCIE-ID40GF	Intel XL710 Dual Port 40G QSFP+ NIC
UCSC-PCIE-IQ10GF	Intel X710 Quad-Port 10G SFP+ NIC
FC Cards	
UCSC-PCIE-QD16GF	Qlogic QLE2692 Dual Port 16Gb Fibre Channel HBA
GPU	
UCSC-GPU-T4-16	NVIDIA T4 PCIE 75W 16GB
Storage Controller	
UCSC-9400-8E	Cisco 12G 9400-8e 12G SAS HBA for external JBOD attach

Notes

 $https://www.intel.com/content/www/us/en/support/articles/000005528/network-and-i-o/ethernet-products.\\ htl$

^{1.} N2XX-AIPCI01 uses an Intel SFP. For more information see this link:

Choose one or two NVMe drives for the I/O Expander from Table 18

Table 18 NVMe drives for I/O Expander (UCS-S3260-IOE2)

Product ID (PID)	Description
UCS-S3260-NVMW16	1.6TB 2.5in U.2 WD SN840 NVMe Extreme Perf. High Endurance
UCS-S3260-NVMW32	3.2TB 2.5in U.2 WD SN840 NVMe Extreme Perf. High Endurance
UCS-S3260-NVMW64	6.4TB 2.5in U.2 WD SN840 NVMe Extreme Perf. High Endurance

NOTE:

- The NVMe SSDs are installed in sleds
- The I/O Expander should be included in the initial order; however, It can be ordered in the field, although CIMC and UCSM will need to be reconfigured if the existing server node is moved from bay 1 into bay 2 (along with the boot drives).

STEP 5 SELECT HARD DISK DRIVE (HDD) MULTIPACKS

Select drive multipacks from *Table 19*, *Table 20*, *Table 21*, or *Table 22*. The drives in each multipack mount into drive trays at the top of the server.



NOTE: A minimum of one 14-drive multipack must be installed in the Cisco UCS S3260 chassis.

Table 19 HDD Multipacks (512n)

Product ID (PID)	Description	# of drives	Total Raw Capacity	Base Drive PID
2TB Bundles (512n)				
UCS-S3260-14HD2	UCS S3260 1 row of 2TB NL-SAS drives (14 total) 28TB raw	14	28 TB	UCSC-S3260-HD2T
UCS-S3260-28HD2	UCS S3260 2 rows of 2TB NL-SAS drives (28 total) 56TB raw	28	56 TB	UCSC-S3260-HD2T
UCS-S3260-42HD2	UCS S3260 3 rows of 2TB NL-SAS drives (42 total) 84TB raw	42	84 TB	UCSC-S3260-HD2T
UCS-S3260-56HD2	UCS S3260 4 rows of 2TB NL-SAS drives (56 total) 112TB raw	56	112 TB	UCSC-S3260-HD2T
4TB Bundles (512n)				
UCS-S3260-14HD4	UCS S3260 1 row of 4TB 512n NL-SAS drives (14 total) 56TB raw	14	56 TB	UCSC-C3K-HD4TB
UCS-S3260-28HD4	UCS S3260 2 rows of 4TB 512n NL-SAS drives (28 total) 112TB raw	28	112 TB	UCSC-C3K-HD4TB
UCS-S3260-42HD4	UCS S3260 3 rows of 4TB 512n NL-SAS drives (42 total) 184TB raw	42	168 TB	UCSC-C3K-HD4TB
UCS-S3260-56HD4	UCS S3260 4 rows of 4TB 512n NL-SAS drives (56 total) 240TB raw	56	224 TB	UCSC-C3K-HD4TB

Table 20 HDD Multipacks (512e Emulation) - work with Vmware 6.5 and above

Product ID (PID)	Description	# of drives	Total Raw Capacity	Base Drive PID
6TB Bundles (512e)				
UCS-C3K-14HD6E	UCS S3260 1 row of 6TB 512e NL-SAS drives (14 total) 84 TB	14	84 TB	UCS-C3K-6TEM
UCS-C3K-28HD6E	UCS S3260 2 rows of 6TB 512e NL-SAS drives (28 total) 168 TB	28	168 TB	UCS-C3K-6TEM
UCS-C3K-42HD6E	UCS S3260 3 rows of 6TB 512e NL-SAS drives (42 total) 252 TB	42	252 TB	UCS-C3K-6TEM
UCS-C3K-56HD6E	UCS S3260 4 rows of 6TB 512e NL-SAS drives (56 total) 336 TB	56	336 TB	UCS-C3K-6TEM

Table 21 HDD Multipacks (4Kn native) - work with VMware 6.7 and above

Product ID (PID)	Description	# of drives	Total Raw Capacity	Base Drive PID
6TB Bundles (4Kn)				
UCSC-C3X60-14HD6	UCS S3260 1 row of 6TB 4Kn NL-SAS drives (14 total) 84TB raw	14	84 TB	UCSC-C3X60-HD6TB
UCSC-C3X60-28HD6	UCS S3260 2 rows of 6TB 4Kn. NL-SAS drives (28 total) 168TB raw	28	168 TB	UCSC-C3X60-HD6TB
UCSC-C3X60-42HD6	UCS S3260 3 rows of 6TB 4Kn NL-SAS drives (42 total) 252TB raw	42	252 TB	UCSC-C3X60-HD6TB
UCSC-C3X60-56HD6	UCS S3260 4 rows of 6TB 4Kn NL-SAS drives (56 total) 336TB raw	56	336 TB	UCSC-C3X60-HD6TB
8TB A Bundles (4Kn)				
UCS-S3260-14HD8A	UCS S3260 1row of drives 14x8TB NL-SAS 7200RPM (Total 112TB)	14	112 TB	UCS-S3260-HD8TA
UCS-S3260-28HD8A	UCS S3260 2row of drives 28x8TB NL-SAS 7200RPM (Total 224TB)	28	224 TB	UCS-S3260-HD8TA
UCS-S3260-42HD8A	UCS S3260 3row of drives 42x8TB NL-SAS 7200RPM (Total 336TB)	42	336 TB	UCS-S3260-HD8TA

Table 21 HDD Multipacks (4Kn native) - work with VMware 6.7 and above (continued)

Product ID (PID)	Description	# of drives	Total Raw Capacity	Base Drive PID
UCS-S3260-56HD8A	UCS S3260 4row of drives 56x8TB NL-SAS 7200RPM (Total 448TB)	56	448 TB	UCS-S3260-HD8TA
UCS-S3260-14THD8	UCS S3260 1row of drives 14x8TB 7200RPM Toshiba(Total 112TB)	14	112 TB	UCS-S3260T-HD8TA
UCS-S3260-28THD8	UCS S3260 2row of drives 28x8TB 7200RPM Toshiba(Total 224TB)	28	224 TB	UCS-S3260T-HD8TA
UCS-S3260-42THD8	UCS S3260 3row of drives 42x8TB 7200RPM Toshiba(Total 336TB)	42	336 TB	UCS-S3260T-HD8TA
UCS-S3260-56THD8	UCS S3260 4row of drives 56x8TB 7200RPM Toshiba(Total 448TB)	56	448 TB	UCS-S3260T-HD8TA
10TB Bundles (4Kn)				
UCS-S3260-14HD10A	UCS S3260 1row of drives 14x10TB 4Kn Air drives Total: 140TB	14	140 TB	UCS-S3260-HD10TA
UCS-S3260-28HD10A	UCS S3260 2row of drives 28x10TB 4Kn Air drives Total: 280TB	28	280 TB	UCS-S3260-HD10TA
UCS-S3260-42HD10A	UCS S3260 3row of drives 42x10TB 4Kn Air drives Total: 420TB	42	420 TB	UCS-S3260-HD10TA
UCS-S3260-56HD10A	UCS S3260 4row of drives 56x10TB 4Kn Air drives Total: 560TB	56	560 TB	UCS-S3260-HD10TA
12TB Bundles (4Kn)				
UCS-S3260-14HD12	UCS S3260 Single row of drives containing 14x 12TB 4Kn (NL-SAS 7.2K) Drives 168TB Total	14	168 TB	UCS-S3260-HD12T
UCS-S3260-28HD12	UCS S3260 Dual row of drives containing 28x 12TB 4Kn (NL-SAS 7.2K) 336TB Total	28	336 TB	UCS-S3260-HD12T
UCS-S3260-42HD12	UCS S3260 Three rows of drives containing 42x 12TB 4Kn (NL-SAS 7200PM) 504TB Total	42	504 TB	UCS-S3260-HD12T
UCS-S3260-56HD12	UCSS3260 Four rows of drives containing 56x 12TB 4Kn (NL-SAS 7200PM) 672TB Total	56	672 TB	UCS-S3260-HD12T
14TB Bundles (4Kn)				
UCS-S3260-14 HD14	UCS S3260 1row of drives 14x 14TB SAS3 Total: 196TB	14	196 TB	UCS-S3260-HD14T
UCS-S3260-28HD14	UCS S3260 2row of drives 28x 14TB SAS3 Total: 392TB	28	392 TB	UCS-S3260-HD14T

Table 21 HDD Multipacks (4Kn native) - work with VMware 6.7 and above (continued)

Product ID (PID)	Description	# of drives	Total Raw Capacity	Base Drive PID
UCS-S3260-42HD14	UCS S3260 3rows of drives 42x 14TB SAS3 Total: 588TB	42	588 TB	UCS-S3260-HD14T
UCS-S3260-56HD14	UCS S3260 4rows of drives 56x 14TB SAS3 Total: 784TB	56	784 TB	UCS-S3260-HD14T
UCS-S3260-14THD14	UCS S3260 1row of drives 14x 14TB Toshiba SAS3 Total: 196TB	14	196 TB	UCS-S3260-HDT14T
UCS-S3260-28THD14	UCS S3260 2row of drives 28x 14TB Toshina SAS3 Total: 392TB	28	392 TB	UCS-S3260-HDT14T
UCS-S3260-42THD14	UCS S3260 3row of drives 42x 14TB Toshiba SAS3 Total: 588TB	42	588 TB	UCS-S3260-HDT14T
UCS-S3260-56THD14	UCS S3260 4row of drives 56x 14TB Toshiba SAS3 Total: 784TB	56	784 TB	UCS-S3260-HDT14T
UCS-S3260-14WHD14	UCS S3260 1row of drives SAS He14 14x14TB Total: 196TB	14	196 TB	UCS-S3260-HDW14T
UCS-S3260-28WHD14	UCS S3260 2row of drives SAS He14 28x14TB Total: 392TB	28	392 TB	UCS-S3260-HDW14T
UCS-S3260-42WHD14	UCS S3260 3row of drives SAS He14 42x14TB Total: 588TB	42	588 TB	UCS-S3260-HDW14T
UCS-S3260-56WHD14	UCS S3260 4row of drives SAS He14 56x14TB Total: 784TB	56	784 TB	UCS-S3260-HDW14T
16TB Bundles (4Kn)				
UCS-S3260-14HD16	UCS S3260 1row of drives 14x 16TB SAS3 Total: 224TB	14	224 TB	UCS-S3260-HD16T
UCS-S3260-28HD16	UCS S3260 2row of drives 28x 16TB SAS3 Total: 448TB	28	448 TB	UCS-S3260-HD16T
UCS-S3260-42HD16	UCS S3260 3row of drives 42x 16TB SAS3 Total: 672TB	42	672 TB	UCS-S3260-HD16T
UCS-S3260-56HD16	UCS S3260 4row of drives 56x 16TB SAS3 Total: 896TB	56	896 TB	UCS-S3260-HD16T
UCS-S3260-14WHD16	UCS S3260 1row of drives 14x 16TB WD Vela SAS3 Total: 224TB	14	224 TB	UCS-S3260-HDW16T
UCS-S3260-28WHD16	UCS S3260 2row of drives 28x 16TB WD Vela SAS3 Total: 448TB	28	448 TB	UCS-S3260-HDW16T
UCS-S3260-42WHD16	UCS S3260 3row of drives 42x 16TB WD Vela SAS3 Total: 672TB	42	672 TB	UCS-S3260-HDW16T

Table 21 HDD Multipacks (4Kn native) - work with VMware 6.7 and above (continued)

Product ID (PID)	Description	# of drives	Total Raw Capacity	Base Drive PID
UCS-S3260-56WHD16	UCS S3260 4row of drives 56x 16TB WD Vela SAS3 Total: 896TB	56	896 TB	UCS-S3260-HDW16T
18TB Bundles				
UCS-S3260-14WHD18	UCS S3260 1row of drives 14x 18TB WD Total: 252TB	14	252 TB	UCS-S3260-HDW18T
UCS-S3260-28WHD18	UCS S3260 2row of drives 28x 18TB WD Total: 504TB	28	504 TB	UCS-S3260-HDW18T
UCS-S3260-42WHD18	UCS S3260 3row of drives 42x 18TB WD Total: 756TB	42	756 TB	UCS-S3260-HDW18T
UCS-S3260-56WHD18	UCS S3260 4row of drives 56x 18TB WD Total: 1,008TB	56	1008 TB	UCS-S3260-HDW18T
UCS-S3260-14SHD18	UCS S3260 1row of drives 14x 18TB Total: 252TB	14	252 TB	UCS-S3260-HDS18T
UCS-S3260-28SHD18	UCS S3260 2row of drives 28x 18TB Total: 504TB	28	504 TB	UCS-S3260-HDS18T
UCS-S3260-42SHD18	UCS S3260 3row of drives 42x 18TB Total: 756TB	42	756 TB	UCS-S3260-HDS18T
UCS-S3260-56SHD18	UCS S3260 4row of drives 56x 18TB Total: 1,008TB	56	1008 TB	UCS-S3260-HDS18T
20TB Bundles				
UCS-S326014WHDT20	UCS S3260 1row of drives 14x 20TB WD Total: 280TB	14	280 TB	UCS-S3260-HDW20T
UCS-S326028WHDT20	UCS S3260 2row of drives 28x 20TB WD Total: 560TB	28	560 TB	UCS-S3260-HDW20T
UCS-S326042WHDT20	UCS S3260 3row of drives 42x 20TB WD Total: 840TB	42	840 TB	UCS-S3260-HDW20T
UCS-S326056WHDT20	UCS S3260 4row of drives 56x 20TB WD Total: 1120TB	56	1120 TB	UCS-S3260-HDW20T
UCS-S3260-14THD20	UCS S3260 1row of drives 14x 20TB Toshiba Total: 280TB	14	280 TB	UCS-S3260-HDT20T
UCS-S3260-28THD20	UCS S3260 2row of drives 28x 20TB Toshiba Total: 560TB	28	560 TB	UCS-S3260-HDT20T
UCS-S3260-42THD20	UCS S3260 3row of drives 42x 20TB Toshiba Total: 840TB	42	840 TB	UCS-S3260-HDT20T
UCS-S3260-56THD20	UCS S3260 4row of drives 56x 20TB Toshiba Total: 1120TB	56	1120 TB	UCS-S3260-HDT20T

Table 21 HDD Multipacks (4Kn native) - work with VMware 6.7 and above (continued)

Product ID (PID)	Description	# of drives	Total Raw Capacity	Base Drive PID
22TB Bundles				
UCS-S326014HDW22T	UCS S3260 1row of drives 14x 22TB WD Total: 308TB	14	308 TB	UCS-S326014HDW22T
UCS-S326028HDW22T	UCS S3260 2row of drives 28x 22TB WD Total: 616TB	28	616 TB	UCS-S326014HDW22T
UCS-S326042HDW22T	UCS S3260 3row of drives 42x 22TB WD Total: 924TB	42	924 TB	UCS-S326014HDW22T
UCS-S326056HDW22T	UCS S3260 4row of drives 56x 22TB WD Total: 1232TB	56	1232 TB	UCS-S326014HDW22T

Table 22 SED Bundles (4Kn)

Product ID (PID)	Description	# of drives	Total Raw Capacity	Base Drive PID
SED 6TB Bundles (4Kn)				
UCS-S3260-14HD6K9	UCS S3260 1 row of 6TB 4Kn SED NL-SAS drives (14 total) 84TB raw	14	84 TB	UCS-C3K-HD6TK9
UCS-S3260-28HD6K9	UCS S3260 2 rows of 6TB 4Kn SED NL-SAS drives (28 total) 168TB raw	28	168 TB	UCS-C3K-HD6TK9
UCS-S3260-42HD6K9	UCS S3260 3 rows of 6TB 4Kn SED NL-SAS drives (42 total) 252TB raw	42	252 TB	UCS-C3K-HD6TK9
UCS-S3260-56HD6K9	UCS S3260 4 rows of 6TB 4Kn SED NL-SAS drives (56 total) 336TB raw	56	336 TB	UCS-C3K-HD6TK9
SED 12TB Bundles (4Kn)				
UCS-S-14HD12K9	UCS S3260 1row of drives 14x 12TB SED Total: 168TB	14	168 TB	UCS-S-HD12TK9
UCS-S-28HD12K9	UCS S3260 2 row of drives 28 x 12TB SED Total: 336TB	28	336 TB	UCS-S-HD12TK9
UCS-S-42HD12K9	UCS S3260 3 row of drives 42 x 12TB SED Total: 504TB	42	504 TB	UCS-S-HD12TK9
UCS-S-56HD12K9	UCS S3260 4 row of drives 56 x 12TB SED Total: 672TB	56	672 TB	UCS-S-HD12TK9



NOTE:

Due to performance difference512n, 512e and 4Kn drives cannot be mixed. Refer to *Internal Drive Population Guidelines*, page 62

Approved Configurations

- Populate drive bays according to *Internal Drive Population Guidelines*, page 62.
- The 14, 28, and 42 drive Multipacks from *Table 19* through *Table 22* can be mixed with the same capacity and type of drive from *STEP 6 SELECT HARD DISK DRIVES (HDDs) or SOLID STATE DRIVES (SSDS)*, page 37.
- You can mix multipacks and drives that have different drive capacities. If a RAID volume is created across different sizes, smallest common denominator would be used, and the remaining capacity will not be usable.
- There are a maximum of 56 top load drives (multipacks drives and individual drives combined).

Caveats

- VMWare ESXi 6.0 does not support 4Kn Drives. 4Kn drive support with VMWare is available in release 6.7 and later.
- 4Kn drives require UEFI Boot

STEP 6 SELECT HARD DISK DRIVES (HDDs) or SOLID STATE DRIVES (SSDS)

Select additional drives as desired from *Table 23*. The drives mount into drive trays at the top of the server. The drives can be added to the chassis in addition to the multipacks already selected in *STEP 5 SELECT HARD DISK DRIVE (HDD) MULTIPACKS*, page 29.

Table 23 HDDs and SSDs

UCS 53260 HDD (Cisco UCS 53260 6TB NL-SAS 7.2K RPM 12Gb w Carrier SAS-3 2TB HDDs (512e) UCS C3K-6TEM Cisco UCS 53260 6TB (512e) SAS-3 6TB HDDs (4Kn) UCS 53260 HD16T UCS 53260 16TB NL-SAS 7.2K RPM 12Gb HDD wCarrier-Top Load SAS-3 16TB HD5 (54Kn) UCS 53260 HD16T UCS 53260 16TB NL-SAS 7200 RPM 12Gb HDD wCarrier-Top Load SAS-3 16TB UCS-S3260-HDW16T UCS S3260 16TB WD NL-SAS 7200 RPM 12Gb HDD wCarrier-Top Load SAS-3 16TB UCS-S3260-HDW16T UCS S3260 16TB WD NL-SAS 7200 RPM 12Gb HDD wCarrier-Top Load SAS-3 16TB UCS-S3260-HDW16T UCS S3260 16TB WD NL-SAS 7200 RPM 12Gb HDD wCarrier-Top Load SAS-3 16TB UCS-S3260-HDW18T 18TB 12G SAS 7.2K RPM LFF HDD(4K) wCarrier- Top Load SAS-3 18TB UCS-S3260-HDW18T 18TB 12G SAS 7.2K RPM LFF HDD(4K) wCarrier- Top Load SAS-3 18TB UCS-S3260-HDW20T 20TB 12G SAS 7.2K RPM LFF HDD(4K) wCarrier- Top Load SAS-3 18TB UCS-S3260-HDW20T 20TB 12G SAS 7.2K RPM LFF HDD(4K) wCarrier- Top Load SAS-3 20TB UCS-S3260-HDM22T UCS S3260 14TB NL-SAS 7.2K RPM 12Gb HDD w Carrier SAS-3 14TB UCS-S3260-HD14T UCS S3260 14TB NL-SAS 7.2K RPM 12Gb HDD w Carrier SAS-3 14TB UCS-S3260-HD14T UCS S3260 14TB NL-SAS 7.2K RPM 12Gb HDD wCarrier- SAS-3 14TB UCS-S3260-HD14T UCS S3260 14TB NL-SAS 7.2K RPM 12Gb HDD wCarrier- SAS-3 14TB UCS-S3260-HD14T UCS S3260 12TB NL-SAS 4Kn 7.2K SAS 12Gb w Carrier SAS-3 12TB UCS-S3260-HD8TA 8TB 12G SAS 7.2K RPM LFF HDD (4K) w Carrier- Top Load SAS-3 10TB UCS-S3260-HD8TA 8TB 12G SAS 7.2K RPM LFF HDD (4K) w Carrier- Top Load SAS-3 10TB UCS-S3260-HD8TA 8TB 12G SAS 7.2K RPM LFF HDD (4K) w Carrier- Top Load SAS-3 10TB UCS-S3260-HD8TA 8TB 12G SAS 7.2K RPM LFF HDD (4K) w Carrier- Top Load SAS-3 10TB UCS-S3260-HD8TA 8TB 12G SAS 7.2K RPM LFF HDD (4K) w Carrier- Top Load SAS-3 10TB UCS-S3260-HD8TA 8TB 12G SAS 7.2K RPM LFF HDD (4K) w Carrier- Top Load SAS-3 10TB UCS-S3260-HD8TA 8TB 12G SAS 7.2K RPM LFF HDD (4K) w Carrier- Top Load SAS-3 10TB UCS-S3260-TD8TA 8TB 12G SAS 7.2K RPM LFF HDD (4K) w Carrier- Top Load SAS-3 10TB UCS-S3260-TD8TA 8TB 12G SAS 7.2K RPM LFF HDD (4K) w Carrier- Top Load SAS-3 10TB UCS-S32	Product ID (PID)	PID Description	Drive Type	Capacity (each)
UCS-S3260-HD2T UCS S3260 2TB NL-SAS 7.2K RPM 12Gb w Carrier SAS-3 2TB HDDs (512e) UCS-C3K-6TEM Cisco UCS S3260 6TB (512e) SAS-3 6TB HDDs (4Kn) UCS-S3260-HD16T UCS S3260 16TB NL-SAS 7200 RPM 12Gb HDD wCarrier- Top Load SAS-3 14TB UCS-S3260-HDW14T 14TB 4Kn SAS He14 7200RPM 3.5" HDD ISE SAS-3 14TB UCS-S3260-HDW16T UCS S3260 16TB WD NL-SAS 7200RPM 12Gb HDD wCarrier-Top Load SAS-3 16TB UCS-S3260-HDW18T 18TB 12G SAS 7.2K RPM LFF HDD (4K) wCarrier- Top Load SAS-3 18TB UCS-S3260-HDS18T 18TB 12G SAS 7.2K RPM LFF HDD (4K) wCarrier- Top Load SAS-3 18TB UCS-S3260-HDS18T 18TB 12G SAS 7.2K RPM LFF HDD (4K) wCarrier- Top Load SAS-3 18TB UCS-S3260-HDW2DT 20TB 12G SAS 7.2K RPM LFF HDD (4K) wCarrier- Top Load SAS-3 20TB UCS-S3260-HDW2DT 20TB 12G SAS 7.2K RPM LFF HDD (4K) wCarrier- Top Load SAS-3 20TB UCS-S3260-HDW2DT UCS-S3260 14TB NL-SAS 7.2K RPM 12Gb HDD w Carrier SAS-3 14TB UCS-S3260-HDT14T UCS S3260 14TB NL-SAS 7.2K RPM 12Gb HDD w Carrier SAS-3 14TB UCS-S3260-HDT14T UCS S3260 14TB NL-SAS 7.2K RPM 12Gb HDD w Carrier SAS-3 14TB UCS-S3260-HDT14T UCS S3260 14TB NL-SAS 7.2K RPM 12Gb HDD w Carrier SAS-3 14TB UCS-S3260-HDT14T UCS S3260 14TB NL-SAS 7.2K RPM 12Gb HDD w Carrier SAS-3 14TB UCS-S3260-HDT14T UCS S3260 14TB NL-SAS 7.2K RPM LFF HDD (4K) w Carrier- Top Load SAS-3 10TB UCS-S3260-HDT01T UCS S3260 12TB NL-SAS 7.2K RPM LFF HDD (4K) w Carrier SAS-3 10TB UCS-S3260-HD6TB UCS S3260 6TB 12Gbps NL-SAS 7.2K RPM with HDD carrier SAS-3 6TB SEDs (4Kn) UCS-S3260-HD6TB UCS S3260 6TB 12Gbps NL-SAS 7.2K RPM with HDD carrier SAS-3 6TB SEDs (4Kn) UCS-S3260-HD6TB UCS S3260 60GB 4Kn Self Encrypt SED FIPS140-2 Top Load SED 600GB UCS-S3260-TSD16K9 UCS S3260 10GB 4Kn Self Encrypt SED FIPS140-2 Top Load SED 600GB UCS-S3260-TSD16K9 UCS S3260 10GB AKn Self Encrypt SED FIPS140-2 Top Load SED 1.6 TB SSDs Enterprise Performance 3X Read UCS-S3260-3KSD8 Cisco UCS S3260 Top Load 3X 800G SSD SAS-3 80GB UCS-S3260-3KSD8 Cisco UCS S3260 Top Load 3X 800G SSD SAS-3 1.6 TB	HDDs (512n)			
HDDs (512e) UCS-C3K-6TEM	UCS-C3K-HD4TB	UCS S3260 4TB NL-SAS 7.2K RPM 12Gb w Carrier	SAS-3	4TB
UCS-C3K-6TEM Cisco UCS S3260 6TB (512e) SAS-3 6TB HDDs (4Kn) UCS-S3260-HD16T UCS S3260 16TB NL-SAS 7200 RPM 12Gb HDD wCarrier- Top Load SAS-3 14TB UCS-S3260-HDW14T 14TB 4Kn SAS He14 7200RPM 3.5" HDD ISE SAS-3 14TB UCS-S3260-HDW16T UCS S3260 16TB WD NL-SAS 7200RPM 12Gb HDD wCarrier- Top Load SAS-3 16TB UCS-S3260-HDW18T 18TB 12G SAS 7.2K RPM LFF HDD (4K) WCarrier- Top Load SAS-3 18TB UCS-S3260-HD8TA 8TB 12G SAS 7.2K RPM LFF HDD (4K) SAS-3 18TB UCS-S3260-HDW20T 20TB 12G SAS 7.2K RPM LFF HDD (4K) WCarrier- Top Load SAS-3 20TB UCS-S3260-HDW22T 22TB 12G SAS 7.2K RPM LFF HDD (4K) WCarrier- Top Load SAS-3 22TB UCS-S3260-HD044T UCS S3260 14TB NL-SAS 7.2K RPM 12Gb HDD w Carrier SAS-3 14TB UCS-S3260-HD14T UCS S3260 14TB NL-SAS 7.2K RPM 12Gb HDD w Carrier SAS-3 14TB UCS-S3260-HD12T UCS S3260 14TB Tosh NL-SAS 7200RPM 12Gb HDD wCarrier- Top Load SAS-3 12TB UCS-S3260-HD10TA 10TB 12G SAS 7.2K RPM LFF HDD (4K) w Carrier- Top Load SAS-3 12TB UCS-S3260-HD8TA 8TB 12G SAS 7.2K RPM LFF HDD (4K) w Carrier- Top Load SAS-3 10TB UCS-S3260-HD8TA 8TB 12G SAS 7.2K RPM LFF HDD (4K) w Carrier- Top Load SAS-3 10TB UCS-S3260-HD6TB UCS S3260 6TB 12Gbps NL-SAS 7.2K RPM with HDD carrier SAS-3 6TB UCS-S3260-TSD16K9 UCS S3260 12TB (4Kn) 7.2K RPM SED Drives FIPS140-2 Top Load SED 12TB UCS-S3260-TSD16K9 UCS S3260 1.6TB (10X) SED Top Load K9 SED 1.6 TB SSDs Enterprise Performance 3X Read UCS-S3260-3KSD8 Cisco UCS S3260 Top Load 3X 1.6TB SSD SAS-3 1.6TB UCS-S3260-3KASD16 Cisco UCS S3260 Top Load 3X 1.6TB SSD SAS-3 1.6TB UCS-S3260-3KASD16 Cisco UCS S3260 Top Load 3X 1.6TB SSD SAS-3 1.6TB UCS-S3260-3KASD16 Cisco UCS S3260 Top Load 3X 1.6TB SSD SAS-3 1.6TB UCS-S3260-3KASD16 Cisco UCS S3260 Top Load 3X 1.6TB SSD SAS-3 1.6TB UCS-S3260-3KASD16 Cisco UCS S3260 Top Load 3X 1.6TB SSD SAS-3 1.6TB UCS-S3260-3KASD16 Cisco UCS S3260 Top Load 3X 1.6TB SSD SAS-3 1.6TB	UCS-S3260-HD2T	UCS S3260 2TB NL-SAS 7.2K RPM 12Gb w Carrier	SAS-3	2TB
HDDs (4Kn) UCS 53260 16TB NL-SAS 7200 RPM 12Gb HDD wCarrier- Top Load SAS-3 16TB UCS 53260-HDW14T 14TB 4Kn SAS He14 7200RPM 3.5" HDD ISE SAS-3 14TB UCS 53260-HDW16T UCS S3260 16TB WD NL-SAS 7200RPM 12Gb HDD wCarrier-Top Load SAS-3 16TB UCS 53260-HDW18T 18TB 12G SAS 7.2K RPM LFF HDD(4K) wCarrier- Top Load SAS-3 18TB UCS 53260-HD8TA 8TB 12G SAS 7.2K RPM LFF HDD (4K) WCarrier- Top Load SAS-3 18TB UCS-S3260-HDS18T 18TB 12G SAS 7.2K RPM LFF HDD(4K) wCarrier- Top Load SAS-3 18TB UCS-S3260-HDW20T 20TB 12G SAS 7.2K RPM LFF HDD(4K) wCarrier- Top Load SAS-3 20TB UCS-S3260-HDW22T 22TB 12G SAS 7.2K RPM LFF HDD(4K) wCarrier- Top Load SAS-3 22TB UCS-S3260-HDW22T UCS S3260 14TB NL-SAS 7.2K RPM 12Gb HDD w Carrier SAS-3 14TB UCS-S3260-HD14T UCS S3260 14TB Tosh NL-SAS7200RPM 12Gb HDD wCarrier- Top Load SAS-3 12TB UCS-S3260-HD12T UCS S3260 12TB NL-SAS 4Kn 7.2K SAS 12Gb w Carrier SAS-3 12TB UCS-S3260-HD10TA 10TB 12G SAS 7.2K RPM LFF HDD (4K) w Carrier- Top Load SAS-3 12TB UCS-S3260-HD8TA 8TB 12G SAS 7.2K RPM LFF HDD (4K) w Carrier- Top Load SAS-3 10TB UCS-S3260-HD6TB UCS S3260 6TB 12Gbps NL-SAS 7.2K RPM with HDD carrier SAS-3 6TB SEDS (4Kn) UCS S3260 12TB (4Kn) 7.2K RPM SED Drives FIPS140-2 Top Load SED 600GB UCS-S3260-TSD8K9 Cisco UCS S3260 800G SED Top Load K9 SED 800GB UCS-S3260-TSD8K9 UCS S3260 1.6TB (10X) SED Top Load K9 SED 1.6 TB SSDs Enterprise Performance 3X Read UCS-S3260-3KSD8 Cisco UCS S3260 Top Load 3X 800G SSD SAS-3 1.6TB	HDDs (512e)			
UCS-S3260-HD16T UCS S3260 16TB NL-SAS 7200 RPM 12Gb HDD wCarrier- Top Load SAS-3 16TB UCS-S3260-HDW14T 14TB 4Kn SAS He14 7200RPM 3.5" HDD ISE SAS-3 14TB UCS-S3260-HDW16T UCS S3260 16TB WD NL-SAS 7200RPM 12Gb HDD wCarrier-Top Load SAS-3 16TB UCS-S3260-HDW18T 18TB 12G SAS 7.2K RPM LFF HDD(4K) wCarrier- Top Load SAS-3 18TB UCS-S3260-HDB718T 18TB 12G SAS 7.2K RPM LFF HDD(4K) wCarrier- Top Load SAS-3 18TB UCS-S3260-HDS18T 18TB 12G SAS 7.2K RPM LFF HDD(4K) wCarrier- Top Load SAS-3 20TB UCS-S3260-HDW20T 20TB 12G SAS 7.2K RPM LFF HDD(4K) wCarrier- Top Load SAS-3 20TB UCS-S3260-HDW22T 22TB 12G SAS 7.2K RPM LFF HDD(4K) wCarrier- Top Load SAS-3 22TB UCS-S3260-HD14T UCS S3260 14TB NL-SAS 7.2K RPM 12Gb HDD wCarrier SAS-3 14TB UCS-S3260-HD14T UCS S3260 14TB TOSh NL-SAS 720RPM 12Gb HDD wCarrier- Top Load SAS-3 14TB UCS-S3260-HD12T UCS S3260 12TB NL-SAS 4Kn 7.2K SAS 12Gb w Carrier SAS-3 12TB UCS-S3260-HD8TA 8TB 12G SAS 7.2K RPM LFF HDD (4K) w Carrier- Top Load SAS-3 10TB UCS-S3260	UCS-C3K-6TEM	Cisco UCS S3260 6TB (512e)	SAS-3	6TB
UCS-S3260-HDW14T 14TB 4Kn SAS He14 7200RPM 3.5" HDD ISE UCS-S3260-HDW16T UCS S3260 16TB WD NL-SAS 7200RPM 12Gb HDD wCarrier-Top Load SAS-3 16TB UCS-S3260-HDW18T 18TB 12G SAS 7.2K RPM LFF HDD(4K) wCarrier- Top Load SAS-3 18TB UCS-S3260-HDS1AT 8TB 12G SAS 7.2K RPM LFF HDD (4K) UCS-S3260-HDS18T 18TB 12G SAS 7.2K RPM LFF HDD(4K) wCarrier- Top Load SAS-3 18TB UCS-S3260-HDW20T 20TB 12G SAS 7.2K RPM LFF HDD(4K) wCarrier- Top Load SAS-3 20TB UCS-S3260-HDW22T 22TB 12G SAS 7.2K RPM LFF HDD(4K) wCarrier- Top Load SAS-3 22TB UCS-S3260-HDW22T UCS S3260-HD14T UCS S3260 14TB NL-SAS 7.2K RPM 12Gb HDD w Carrier SAS-3 14TB UCS-S3260-HD14T UCS S3260 14TB NL-SAS 7.2K RPM 12Gb HDD w Carrier- Top Load SAS-3 14TB UCS-S3260-HD114T UCS S3260 12TB NL-SAS 4Kn 7.2K SAS 12Gb w Carrier SAS-3 12TB UCS-S3260-HD10TA 10TB 12G SAS 7.2K RPM LFF HDD (4K) w Carrier- Top Load SAS-3 10TB UCS-S3260-HD8TA 8TB 12G SAS 7.2K RPM LFF HDD (4K) w Carrier- Top Load SAS-3 10TB UCS-S3260-HD8TA 8TB 12G SAS 7.2K RPM LFF HDD (4K) w Carrier- Top Load SAS-3 10TB UCS-S3260-HD8TA 8TB 12G SAS 7.2K RPM LFF HDD (4K) SAS-3 8TB UCS-S3260-HD6TB UCS S3260 6TB 12Gbps NL-SAS 7.2K RPM with HDD carrier SAS-3 6TB SEDs (4Kn) UCS S3260 12TB (4Kn) 7.2K RPM SED Drives FIPS140-2 Top Load SED 12TB UCS-S3260-TSD8K9 Cisco UCS S3260 800G SED Top Load K9 SED 800GB UCS-S3260-TSD8K9 UCS S3260 1.6TB (10X) SED Top Load K9 SED 1.6 TB SSDs Enterprise Performance 3X Read UCS-S3260-3KASD16 Cisco UCS S3260 Top Load 3X 800G SSD SAS-3 1.6TB	HDDs (4Kn)		II.	
UCS-S3260-HDW16T UCS S3260 16TB WD NL-SAS 7200RPM 12Gb HDD wCarrier-Top Load SAS-3 16TB UCS-S3260-HDW18T 18TB 12G SAS 7.2K RPM LFF HDD(4K) wCarrier- Top Load SAS-3 18TB UCS-S3260T-HD8TA 8TB 12G SAS 7.2K RPM LFF HDD (4K) SAS-3 8TB UCS-S3260-HDS18T 18TB 12G SAS 7.2K RPM LFF HDD (4K) wCarrier- Top Load SAS-3 18TB UCS-S3260-HDW20T 20TB 12G SAS 7.2K RPM LFF HDD(4K) wCarrier- Top Load SAS-3 20TB UCS-S3260-HDW22T 22TB 12G SAS 7.2K RPM LFF HDD(4K) wCarrier- Top Load SAS-3 22TB UCS-S3260-HD14T UCS S3260 14TB NL-SAS 7.2K RPM 12Gb HDD w Carrier SAS-3 14TB UCS-S3260-HD14T UCS S3260 14TB NL-SAS 7.2K RPM 12Gb HDD wCarrier SAS-3 14TB UCS-S3260-HD12T UCS S3260 12TB NL-SAS 4Kn 7.2K SAS 12Gb w Carrier SAS-3 12TB UCS-S3260-HD10TA 10TB 12G SAS 7.2K RPM LFF HDD (4K) w Carrier- Top Load SAS-3 10TB UCS-S3260-HD6TB UCS S3260 6TB 12Gbps NL-SAS 7.2K RPM with HDD carrier SAS-3 6TB SEDs (4Kn) UCS-S-HD12TK9 UCS S3260 6TB 12Gbps NL-SAS 7.2K RPM with HDD carrier SAS-3 6TB UCS-S3260-TSD8K9 Cisco UCS S3260 800G SED Top Load K9 SED 800GB UCS-S3260-TSD16K9 UCS S3260 16TB (10X) SED Top Load K9 SED 1.6 TB SSDs Enterprise Performance 3X Read UCS-S3260-3KSD8 Cisco UCS S3260 Top Load 3X 800G SSD SAS-3 1.6TB	UCS-S3260-HD16T	UCS S3260 16TB NL-SAS 7200 RPM 12Gb HDD wCarrier- Top Load	SAS-3	16TB
UCS-S3260-HDW18T	UCS-S3260-HDW14T	14TB 4Kn SAS He14 7200RPM 3.5" HDD ISE	SAS-3	14TB
UCS-S3260T-HD8TA 8TB 12G SAS 7.2K RPM LFF HDD (4K) SAS-3 8TB UCS-S3260-HDS18T 18TB 12G SAS 7.2K RPM LFF HDD(4K) wCarrier- Top Load SAS-3 18TB UCS-S3260-HDW20T 20TB 12G SAS 7.2K RPM LFF HDD(4K) wCarrier- Top Load SAS-3 20TB UCS-S3260-HDW22T 22TB 12G SAS 7.2K RPM LFF HDD(4K) wCarrier- Top Load SAS-3 22TB UCS-S3260-HD14T UCS S3260 14TB NL-SAS 7.2K RPM 12Gb HDD w Carrier SAS-3 14TB UCS-S3260-HD14T UCS S3260 14TB Tosh NL-SAS 720RPM 12Gb HDD wCarrier- Top Load SAS-3 14TB UCS-S3260-HD12T UCS S3260 12TB NL-SAS 4Kn 7.2K SAS 12Gb w Carrier SAS-3 12TB UCS-S3260-HD10TA 10TB 12G SAS 7.2K RPM LFF HDD (4K) w Carrier- Top Load SAS-3 10TB UCS-S3260-HD8TA 8TB 12G SAS 7.2K RPM LFF HDD (4K) SAS-3 8TB UCS-C-C3X60-HD6TB UCS S3260 6TB 12Gbps NL-SAS 7.2K RPM with HDD carrier SAS-3 6TB SEDs (4Kn) UCS S3260 12TB (4Kn) 7.2K RPM SED Drives FIPS140-2 Top Load SED 12TB UCS-S-HD12TK9 UCS S3260 12TB (4Kn) 7.2K RPM SED Drives FIPS140-2 Top Load SED 600GB UCS-S3260-TSD8K9 Cisco UCS	UCS-S3260-HDW16T	UCS S3260 16TB WD NL-SAS 7200RPM 12Gb HDD wCarrier-Top Load	SAS-3	16TB
UCS-S3260-HDS18T	UCS-S3260-HDW18T	18TB 12G SAS 7.2K RPM LFF HDD(4K) wCarrier- Top Load	SAS-3	18TB
UCS-S3260-HDW20T 20TB 12G SAS 7.2K RPM LFF HDD(4K) wCarrier- Top Load SAS-3 20TB UCS-S3260-HDW22T 22TB 12G SAS 7.2K RPM LFF HDD(4K) wCarrier- Top Load SAS-3 22TB UCS-S3260-HDT14T UCS S3260 14TB NL-SAS 7.2K RPM 12Gb HDD w Carrier SAS-3 14TB UCS-S3260-HDT14T UCS S3260 14TB Tosh NL-SAS 720RPM 12Gb HDD wCarrier- Top Load SAS-3 14TB UCS-S3260-HD12T UCS S3260 12TB NL-SAS 4Kn 7.2K SAS 12Gb w Carrier SAS-3 12TB UCS-S3260-HD10TA 10TB 12G SAS 7.2K RPM LFF HDD (4K) w Carrier- Top Load SAS-3 10TB UCS-S3260-HD8TA 8TB 12G SAS 7.2K RPM LFF HDD (4K) SAS-3 8TB UCS-C-C3X60-HD6TB UCS S3260 6TB 12Gbps NL-SAS 7.2K RPM with HDD carrier SAS-3 6TB SEDs (4Kn) UCS S3260 12TB (4Kn) 7.2K RPM SED Drives FIPS140-2 Top Load SED 12TB UCS-C-3K-HD6TK9 Cisco UCS S3260 800G SED Top Load K9 SED 800GB UCS-S3260-TSD16K9 UCS S3260 1.6TB (10X) SED Top Load K9 SED 1.6 TB SSDs Enterprise Performance 3X Read UCS-S3260-3KSD8 Cisco UCS S3260 Top Load 3X 800G SSD SAS-3 1.6TB	UCS-S3260T-HD8TA	8TB 12G SAS 7.2K RPM LFF HDD (4K)	SAS-3	8TB
UCS-S3260-HDW22T	UCS-S3260-HDS18T	18TB 12G SAS 7.2K RPM LFF HDD(4K) wCarrier- Top Load	SAS-3	18TB
UCS-S3260-HD14T UCS S3260 14TB NL-SAS 7.2K RPM 12Gb HDD w Carrier SAS-3 14TB UCS-S3260-HD114T UCS S3260 14TB Tosh NL-SAS7200RPM 12Gb HDD wCarrier-Top Load SAS-3 14TB UCS-S3260-HD12T UCS S3260 12TB NL-SAS 4Kn 7.2K SAS 12Gb w Carrier SAS-3 12TB UCS-S3260-HD10TA 10TB 12G SAS 7.2K RPM LFF HDD (4K) w Carrier-Top Load SAS-3 10TB UCS-S3260-HD8TA 8TB 12G SAS 7.2K RPM LFF HDD (4K) w Carrier-Top Load SAS-3 8TB UCS-C3X60-HD6TB UCS S3260 6TB 12Gbps NL-SAS 7.2K RPM with HDD carrier SAS-3 6TB SEDs (4Kn) UCS-S-HD12TK9 UCS S3260 12TB (4Kn) 7.2K RPM SED Drives FIPS140-2 Top Load SED 12TB UCS-C3K-HD6TK9 Cisco UCS S3260 600GB 4Kn Self Encrypt SED FIPS140-2 Top Load SED 600GB UCS-S3260-TSD16K9 UCS S3260 1.6TB (10X) SED Top Load K9 SED 1.6 TB SSDs Enterprise Performance 3X Read UCS-S3260-3KSD8 Cisco UCS S3260 Top Load 3X 800G SSD SAS-3 1.6TB	UCS-S3260-HDW20T	20TB 12G SAS 7.2K RPM LFF HDD(4K) wCarrier- Top Load	SAS-3	20TB
UCS-S3260-HDT14T UCS S3260 14TB Tosh NL-SAS7200RPM 12Gb HDD wCarrier-Top Load SAS-3 14TB UCS-S3260-HD12T UCS S3260 12TB NL-SAS 4Kn 7.2K SAS 12Gb w Carrier SAS-3 12TB UCS-S3260-HD10TA 10TB 12G SAS 7.2K RPM LFF HDD (4K) w Carrier- Top Load SAS-3 10TB UCS-S3260-HD8TA 8TB 12G SAS 7.2K RPM LFF HDD (4K) SAS-3 8TB UCS-C-C3X60-HD6TB UCS S3260 6TB 12Gbps NL-SAS 7.2K RPM with HDD carrier SAS-3 6TB SEDs (4Kn) UCS S3260 12TB (4Kn) 7.2K RPM SED Drives FIPS140-2 Top Load SED 12TB UCS-C3K-HD6TK9 Cisco UCS S3260 600GB 4Kn Self Encrypt SED FIPS140-2 Top Load SED 600GB UCS-S3260-TSD8K9 Cisco UCS S3260 800G SED Top Load K9 SED 800GB UCS-S3260-TSD16K9 UCS S3260 1.6TB (10X) SED Top Load K9 SED 1.6 TB SSDs Enterprise Performance 3X Read Cisco UCS S3620 Top Load 3X 800G SSD SAS-3 800GB UCS-S3260-3KASD16 Cisco UCS S3260 Top Load 3X 1.6TB SSD SAS-3 1.6TB	UCS-S3260-HDW22T	22TB 12G SAS 7.2K RPM LFF HDD(4K) wCarrier- Top Load	SAS-3	22TB
UCS-S3260-HD12T UCS S3260 12TB NL-SAS 4Kn 7.2K SAS 12Gb w Carrier UCS-S3260-HD10TA 10TB 12G SAS 7.2K RPM LFF HDD (4K) w Carrier- Top Load SAS-3 10TB UCS-S3260-HD8TA 8TB 12G SAS 7.2K RPM LFF HDD (4K) UCS S3260-HD6TB UCS S3260 6TB 12Gbps NL-SAS 7.2K RPM with HDD carrier SAS-3 6TB UCS-C-C3X60-HD6TB UCS S3260 12TB (4Kn) 7.2K RPM SED Drives FIPS140-2 Top Load SED 12TB UCS-S-HD12TK9 UCS S3260 12TB (4Kn) 7.2K RPM SED Drives FIPS140-2 Top Load SED 600GB UCS-C3K-HD6TK9 Cisco UCS S3260 600GB 4Kn Self Encrypt SED FIPS140-2 Top Load SED 600GB UCS-S3260-TSD8K9 Cisco UCS S3260 800G SED Top Load K9 SED 800GB UCS-S3260-TSD16K9 UCS S3260 1.6TB (10X) SED Top Load K9 SSDs Enterprise Performance 3X Read UCS-S3260-3KSD8 Cisco UCS S3260 Top Load 3X 800G SSD UCS-S3260-3KSD8 Cisco UCS S3260 Top Load 3X 1.6TB SSD SAS-3 800GB UCS-S3260-3KASD16 Cisco UCS S3260 Top Load 3X 1.6TB SSD	UCS-S3260-HD14T	UCS S3260 14TB NL-SAS 7.2K RPM 12Gb HDD w Carrier	SAS-3	14TB
UCS-S3260-HD10TA 10TB 12G SAS 7.2K RPM LFF HDD (4K) w Carrier- Top Load SAS-3 10TB UCS-S3260-HD8TA 8TB 12G SAS 7.2K RPM LFF HDD (4K) SAS-3 8TB UCSC-C3X60-HD6TB UCS S3260 6TB 12Gbps NL-SAS 7.2K RPM with HDD carrier SAS-3 6TB SEDs (4Kn) UCS S3260 12TB (4Kn) 7.2K RPM SED Drives FIPS140-2 Top Load SED 12TB UCS-C3K-HD6TK9 Cisco UCS S3260 600GB 4Kn Self Encrypt SED FIPS140-2 Top Load SED 600GB UCS-S3260-TSD8K9 Cisco UCS S3260 800G SED Top Load K9 SED 800GB UCS-S3260-TSD16K9 UCS S3260 1.6TB (10X) SED Top Load K9 SED 1.6 TB SSDs Enterprise Performance 3X Read UCS-S3260-3KSD8 Cisco UCS S3620 Top Load 3X 800G SSD SAS-3 800GB UCS-S3260-3KASD16 Cisco UCS S3260 Top Load 3X 1.6TB SSD SAS-3 1.6TB	UCS-S3260-HDT14T	UCS S3260 14TB Tosh NL-SAS7200RPM 12Gb HDD wCarrier-Top Load	SAS-3	14TB
UCS-S3260-HD8TA 8TB 12G SAS 7.2K RPM LFF HDD (4K) UCSC-C3X60-HD6TB UCS S3260 6TB 12Gbps NL-SAS 7.2K RPM with HDD carrier SAS-3 6TB SEDs (4Kn) UCS-S-HD12TK9 UCS S3260 12TB (4Kn) 7.2K RPM SED Drives FIPS140-2 Top Load SED 12TB UCS-C3K-HD6TK9 Cisco UCS S3260 600GB 4Kn Self Encrypt SED FIPS140-2 Top Load SED 600GB UCS-S3260-TSD8K9 Cisco UCS S3260 800G SED Top Load K9 UCS-S3260-TSD16K9 UCS S3260 1.6TB (10X) SED Top Load K9 SED 1.6 TB SSDs Enterprise Performance 3X Read UCS-S3260-3KASD8 Cisco UCS S3260 Top Load 3X 800G SSD SAS-3 800GB UCS-S3260-3KASD16 Cisco UCS S3260 Top Load 3X 1.6TB SSD SAS-3 1.6TB	UCS-S3260-HD12T	UCS S3260 12TB NL-SAS 4Kn 7.2K SAS 12Gb w Carrier	SAS-3	12TB
UCSC-C3X60-HD6TB UCS S3260 6TB 12Gbps NL-SAS 7.2K RPM with HDD carrier SAS-3 6TB SEDs (4Kn) UCS S3260 12TB (4Kn) 7.2K RPM SED Drives FIPS140-2 Top Load SED 12TB UCS-S-HD12TK9 UCS S3260 12TB (4Kn) 7.2K RPM SED Drives FIPS140-2 Top Load SED 600GB UCS-C3K-HD6TK9 Cisco UCS S3260 600GB 4Kn Self Encrypt SED FIPS140-2 Top Load SED 600GB UCS-S3260-TSD8K9 Cisco UCS S3260 800G SED Top Load K9 SED 800GB UCS-S3260-TSD16K9 UCS S3260 1.6TB (10X) SED Top Load K9 SED 1.6 TB SSDs Enterprise Performance 3X Read Cisco UCS S3620 Top Load 3X 800G SSD SAS-3 800GB UCS-S3260-3KASD16 Cisco UCS S3260 Top Load 3X 1.6TB SSD SAS-3 1.6TB	UCS-S3260-HD10TA	10TB 12G SAS 7.2K RPM LFF HDD (4K) w Carrier- Top Load	SAS-3	10TB
SEDs (4Kn) UCS-S-HD12TK9 UCS S3260 12TB (4Kn) 7.2K RPM SED Drives FIPS140-2 Top Load SED 12TB UCS-C3K-HD6TK9 Cisco UCS S3260 600GB 4Kn Self Encrypt SED FIPS140-2 Top Load SED 600GB UCS-S3260-TSD8K9 Cisco UCS S3260 800G SED Top Load K9 SED 800GB UCS-S3260-TSD16K9 UCS S3260 1.6TB (10X) SED Top Load K9 SED 1.6 TB SSDs Enterprise Performance 3X Read UCS-S3260-3KSD8 Cisco UCS S3620 Top Load 3X 800G SSD SAS-3 800GB UCS-S3260-3KASD16 Cisco UCS S3260 Top Load 3X 1.6TB SSD SAS-3 1.6TB	UCS-S3260-HD8TA	8TB 12G SAS 7.2K RPM LFF HDD (4K)	SAS-3	8TB
UCS-S-HD12TK9 UCS S3260 12TB (4Kn) 7.2K RPM SED Drives FIPS140-2 Top Load SED 12TB UCS-C3K-HD6TK9 Cisco UCS S3260 600GB 4Kn Self Encrypt SED FIPS140-2 Top Load SED 600GB UCS-S3260-TSD8K9 Cisco UCS S3260 800G SED Top Load K9 SED 800GB UCS-S3260-TSD16K9 UCS S3260 1.6TB (10X) SED Top Load K9 SED 1.6 TB SSDs Enterprise Performance 3X Read UCS-S3260-3KSD8 Cisco UCS S3620 Top Load 3X 800G SSD SAS-3 800GB UCS-S3260-3KASD16 Cisco UCS S3260 Top Load 3X 1.6TB SSD SAS-3 1.6TB	UCSC-C3X60-HD6TB	UCS S3260 6TB 12Gbps NL-SAS 7.2K RPM with HDD carrier	SAS-3	6ТВ
UCS-C3K-HD6TK9 Cisco UCS S3260 600GB 4Kn Self Encrypt SED FIPS140-2 Top Load SED 600GB UCS-S3260-TSD8K9 Cisco UCS S3260 800G SED Top Load K9 SED 800GB UCS-S3260-TSD16K9 UCS S3260 1.6TB (10X) SED Top Load K9 SED 1.6 TB SSDs Enterprise Performance 3X Read UCS-S3260-3KSD8 Cisco UCS S3620 Top Load 3X 800G SSD SAS-3 800GB UCS-S3260-3KASD16 Cisco UCS S3260 Top Load 3X 1.6TB SSD SAS-3 1.6TB	SEDs (4Kn)		1	
UCS-S3260-TSD8K9	UCS-S-HD12TK9	UCS S3260 12TB (4Kn) 7.2K RPM SED Drives FIPS140-2 Top Load	SED	12TB
UCS-S3260-TSD16K9 UCS S3260 1.6TB (10X) SED Top Load K9 SED 1.6 TB SSDs Enterprise Performance 3X Read UCS-S3260-3KSD8 Cisco UCS S3620 Top Load 3X 800G SSD SAS-3 800GB UCS-S3260-3KASD16 Cisco UCS S3260 Top Load 3X 1.6TB SSD SAS-3 1.6TB	UCS-C3K-HD6TK9	Cisco UCS S3260 600GB 4Kn Self Encrypt SED FIPS140-2 Top Load	SED	600GB
Enterprise Performance 3X Read UCS-S3260-3KSD8	UCS-S3260-TSD8K9	Cisco UCS S3260 800G SED Top Load K9	SED	800GB
UCS-S3260-3KSD8 Cisco UCS S3620 Top Load 3X 800G SSD SAS-3 800GB UCS-S3260-3KASD16 Cisco UCS S3260 Top Load 3X 1.6TB SSD SAS-3 1.6TB	UCS-S3260-TSD16K9	UCS S3260 1.6TB (10X) SED Top Load K9	SED	1.6 TB
UCS-S3260-3KSD8	SSDs		1	
UCS-S3260-3KASD16 Cisco UCS S3260 Top Load 3X 1.6TB SSD SAS-3 1.6TB	Enterprise Performa	nce 3X Read		
·	UCS-S3260-3KSD8	Cisco UCS S3620 Top Load 3X 800G SSD	SAS-3	800GB
UCS-S3260-3KASD32	UCS-S3260-3KASD16	Cisco UCS S3260 Top Load 3X 1.6TB SSD	SAS-3	1.6TB
	UCS-S3260-3KASD32	Cisco UCS S3260 Top Load 3X 3.2TB SSD	SAS-3	3.2TB

Table 23 HDDs and SSDs (continued)

Product ID (PID)	PID Description	Drive Type	Capacity (each)
UCS-S3260-3XSSD8	Cisco UCS S3260 Top Load 3X 800G SSD	SAS-3	800GB
UCS-S3260-3XSSD16	Cisco UCS S3260 Top Load 3X 1.6TB SSD	SAS-3	1.6TB
UCS-S3260-3XSSD32	Cisco UCS S3260 Top Load 3X 3.2TB SSD	SAS-3	3.2TB

Caveats

- VMWare ESXi 6.0 does not support 4Kn Drives. 4Kn drive support with VMWare is available in release 6.7 and later.
- 4K native drives require UEFI Boot



NOTE: To add individual drives, use the HDD or SSD Tab in CCW at the following link: https://apps.cisco.com/ccw/cpc/guest/content/ucsContentMain/ucsHome



NOTE: Cisco uses solid state drives (SSDs) from a number of vendors. All solid state drives (SSDs) are subject to physical write limits and have varying maximum usage limitation specifications set by the manufacturer. Cisco will not replace any solid state drives (SSDs) that have exceeded any maximum usage specifications set by Cisco or the manufacturer, as determined solely by Cisco.

STEP 7 SELECT BOOT DRIVES (OPTIONAL)

Boot drives are 6 Gbps SATA Drives that are low-endurance and support up to one drive write per day (DWPD). The boot drives are located at the rear of the server and there are up to two boot drives per server node (see *Figure 3 on page 7*).

Select up to two boot drives per server node from Table 24.

Table 24 Boot Drives

Product ID (PID)	Description	Capacity	Vendor/Model
Micron			
UCS-S-MSD960GBK9	Cisco UCS S3620 960G SATA SED Boot SSD	960 GB	
UCS-S3260-G3SD24G	UCS S3260 240G Boot SSD (Micron 6G SATA)	240 GB	Micron 5400
UCS-S3260-G3SD48G	UCS S3260 480G Boot SSD (Micron 6G SATA)	480 GB	Micron 5400
UCS-S3260G3SD160T	UCS S3260 1.6TB Boot SSD (Micron 6G SATA)	1.6 TB	Micron



NOTE: Cisco uses solid state drives (SSDs) from a number of vendors. All solid state drives (SSDs) are subject to physical write limits and have varying maximum usage limitation specifications set by the manufacturer. Cisco will not replace any solid state drives (SSDs) that have exceeded any maximum usage specifications set by Cisco or the manufacturer, as determined solely by Cisco.

Approved Configurations

- Select one or two boot drives per server node.
- Do not mix boot drive capacities



NOTE: The boot drives can be in a RAID mode by one of the following means:

- When a Server Node has a RAID Controller (UCS-S3260-DRAID for the M5 Server Node), the boot drives are connected to the RAID controller and are hardware RAID.
- With the Pass Through Controller (PID = UCS-S3260-DHBA), the boot drives are controlled through software RAID or PCH.

STEP 8 SELECT DISK EXPANSION TRAY AND DRIVES (OPTIONAL)

Select the optional disk expansion tray with included drives from *Table 25*. The expander tray PID includes the expander tray itself loaded with four drives (2, 4, 6, 8, 10, 12, 14, 16, or 18 TB). The entire assembly mounts at the rear of the chassis in the server node 2 slot.

Table 25 Disk Expansion Trays and Drives

Product ID (PID)	PID Description	# of Drives	Total Raw Capacity	Base Drive PID
Expander Bundle wit	h 4 x 2TB Drives (8TB Total)			
UCS-S3260-EX8T	Cisco UCS S3260 Expander with 4x 2TB 7200 RPM NL-SAS Drives	4	8 TB	UCS-S3260-HD2TR
Expander Bundle wit	h 4 x 4TB Drives (16TB Total)	1	-	
UCS-S3260-EX16T	Cisco UCS S3260 Expander with 4x 4TB 7200 RPM NL-SAS Drives	4	16 TB	UCS-C3K-HD4TBRR
Expander Bundle wit	h 4 x 6TB 512e SED Drives (24TB Total)		1	
UCS-S3260-EX24TK9	UCS S3260 Expander with 4x 6TB 512e SED NL-SAS drives	4	24 TB	UCS-C3K-HD6TRK9
Expander Bundle wit	h 4 x 6TB 512e Drives (24TB Total)		1	
UCS-C3K-EX24TE	UCS S3260 Expander with 4x 6TB 512e NL-SAS drives 24TB	4	24 TB	UCS-C3K-6TEM
Expander Bundle wit	h 4 x 6TB Drives (24TB Total)		1	
UCSC-C3X60-EX24T	UCS UCS S3260 Expander with 4x 6TB 12 Gbps 7200RPM NL-SAS Drives	4	24 TB	UCSC-C3X60-6TBRR
Expander Bundle wit	h 4 x 8TB Drives (32TB Total)		1	
UCS-S3260-EX32TA	UCS S3260 HDD Expander with 4x 8TB Ultrastar 7200RPM NL-SAS	4	32 TB	UCS-S3260-HD8TARR
Expander Bundle wit	h 4 x 8TB Drives (32TB Total)		1	
UCS-S3260-EXT32TA	UCS S3260 Rear Expander w/4x8TB NL-SAS Drvs Toshiba Ttl 32TB	4	32 TB	UCS-S3260THD8TARR
Expander Bundle wit	h 4x 10TB (40TB Total)		1	
UCS-S3260-EX40TA	UCS C3X60 Expander with 4x 10TB	4	40 TB	UCS-S3260-10TARR
Expander Bundle with 4 x 12TB Drives (48TB Total)				
UCS-S3260-EX48T	UCS S3260 Disk Expansion Tray with 4x 12TB NL-SAS 7200 RPM 12Gb HDD	4	48 TB	UCS-S3260-HD12TR
Rear Expander Bund	le with 4 \times 12TB SED NL-SAS Drives (48TB $^{-1}$	Total)		
UCS-S-EX48TK9	UCS S3260 Rear Expander with 4x 12TB SED NL-SAS Drives	4	48 TB	UCS-S-HD12TRK9
Rear Expander Bund	le with 4x14TB NL-SAS Drives (56TB Total)	1	1	

Table 25 Disk Expansion Trays and Drives (continued)

Product ID (PID)	PID Description	# of Drives	Total Raw Capacity	Base Drive PID
UCS-S3260-EX56T	UCS S3260 Rear Expander with 4x14TB NL-SAS Drives Total 56TB	4	56 TB	UCS-S3260-HD14TR
Rear Expander with 4	1x14TB Drives (Total 56TB)			
UCS-S3260-EXT56T	UCS S3260 Rear Expander with 4x14TB NL-SAS Drives Total 56TB	4	56 TB	UCS-S3260-HDT14TR
Rear Expander with	4x14TB Drives (Total 56TB)	+		
UCS-S3260-EXW56T	UCS S3260 Rear Expander 4x14TB SAS He14 3.5in Drv Ttl 56TB	4	56 TB	UCS-S3260-HDW14TR
Rear Expander Bundl	e with 4x16TB Drives (64TB Total)			
UCS-S3260-EX64T	UCS S3260 Rear Expander with 4x16TB NL-SAS Drives Total 64TB	4	64 TB	UCS-S3260-HD16TR
Rear Expander 4x167	B Drives (64TB Total)	J		,
UCS-S3260-EXW64T	UCS S3260 Rear Expander 4x16TB WD Vela NL-SAS Drv Total 64TB	4	64 TB	UCS-S3260-HDW16TR
Rear Expander 4x187	B (72TB Total)			
UCS-S3260-EXS72T	UCS S3260 Rear Expander with 4x 18TB Total: 72TB	4	72 TB	UCS-S3260-HDS18TR
Rear Expander 4x187	B Drives (72TB Total)	J		,
UCS-S3260-EXW72T	UCS S3260 Rear Expdr 4x18TB WD NL-SAS Drives Total 72TB	4	72 TB	UCS-S3260-HDW18TR
Rear Expander 4x201	B Drives (80TB Total)	1	1	,
UCS-S3260EXWHDT80	UCS S3260 Rear Expander 4x20TB SAS WD Ttl 80TB	4	80 TB	UCS-S3260-HDW20TR
Rear Expander 4x20TB Drives (80TB Total)				
UCS-S3260EXWHDT80	UCS S3260 Rear Expander 4x20TB SAS WD Ttl 80TB	4	80 TB	UCS-S3260-HDW20TR
Rear Expander 4x22TB Drives (88TB Total)				
UCS-S3260-EXWD88T	UCS S3260 Rear Expander with 4x 22TB LFF Total 88TB	4	88 TB	UCS-S3260-HDW22TR

Approved Configurations

- The disk expansion tray always comes with four LFF Drives.
- The choice of capacity and drive types is restricted, and must be the same as what is chosen in STEP 6 SELECT HARD DISK DRIVES (HDDs) or SOLID STATE DRIVES (SSDS), page 37.
- Drive capacities cannot be mixed.

■ Drives come installed in the disk expansion tray, whose PID is UCSC-C3X60-EXPT.

Caveats

- If you configure two server nodes, you cannot configure a disk expansion tray with drives.
- If you configure one server node with the I/O Expander, you cannot select the disk expansion tray.

STEP 9 SELECT NIC MODE (OPTIONAL)

By default, the Cisco UCS S3260 server NIC mode is configured to be Shared LOM Extended, which means that the CIMC can be accessed through the 40Gb SFP ports.

To change the default NIC mode to Dedicated, select the UCSC-DLOM-01 PID shown in *Table 26*. In Dedicated NIC mode, the CIMC can be accessed only through the dedicated management port. See *Chassis Rear View (S3260 M5 Server Node in Server Bay 2, One I/O Expander in Server Bay 1, and Version 03 SIOCs installed)*, page 7 for the location of the management port.

For more details on all the NIC mode settings, see

http://www.cisco.com/c/en/us/td/docs/unified_computing/ucs/c/sw/gui/config/guide/2-0/b_Cisco_UCS_C-series_GUI_Configuration_Guide_201.pdf

Table 26 Dedicated NIC Mode Ordering Information

Product ID (PID)	PID Description
UCSC-DLOM-01	Dedicated Mode BIOS setting for C-Series Servers

STEP 10 SELECT POWER SUPPLY

The Cisco UCS S3260 accommodates four power supplies. Four power supplies are mandatory.

The power supplies are configured as redundant 3+1 (if one power supply fails, the server continues to operate with three power supplies). Use *Table 27* to order the power supplies.



WARNING: Starting 1st 2024, only Titanium rated PSUs are allowed to be shipped to EU, UK and other countries that adopted Lot 9 Regulation.

Table 27 Power Supply PID

Product ID (PID)	PID Description
UCSC-PSU1-1050W	UCS 1050W AC PSU Platinum (Not EU/UK Lot 9 Compliant)
UCSC-PSUV2-1050DC	Cisco UCS 1050W -48V DC Power Supply for Rack Server Requires cable CAB-48DC-40A-8AWG
UCSC-PSU1-1200W ¹	1200W Titanium power supply for C-Series Servers

Notes

1. The 1200 PUS will be available soon.



NOTE:

- All power supplies must be identical.
- DC PSUs are not impacted by Lot 9 Regulation and are EU/UK Lot 9 compliant

STEP 11 SELECT POWER CORD(s)

Using *Table 28*, select four appropriate AC power cords. If you select the option R2XX-DMYMPWRCORD, no power cord is shipped with the server.

Table 28 Available Power Cords

Product ID (PID)	PID Description	Images
NO-POWER-CORD	ECO friendly green option, no power cable will be shipped	Not applicable
R2XX-DMYMPWRCORD	No power cord (dummy PID to allow for a no power cord option)	Not applicable
CAB-48VDC-40A-8AWG	C-Series -48VDC PSU Power Cord, 3.5M, 3 Wire, 8AWG, 40A	Plug: Molex 3CKT 428160312 Cordset rating: -48 VDC, 40 A Green 2.0 m Black & red 3.5 m
CAB-N5K6A-NA	N5000 AC Power Cable, 6A, 250V, North America, 2.5m	Plug: NEMA 6-15P Cordset rating: 10 A, 250 V Length: 8.2 ft Connector: IEC60320/C13
CAB-AC-L620-C13	AC Power Cord, NEMA L6-20 - C13, 2M/6.5ft	79±2
CAB-C13-CBN	Cabinet Jumper Power Cord, 250 VAC 10A, C14-C13 Connectors	GROWN 2 25 MM GROWNE GROWN 3 25 MM GROWNE GROWN 3 25 MM GROWNE GROWN 3 25 MM
CAB-C13-C14-2M	CABASY,WIRE,JUMPER CORD, PWR, 2 Meter, C13/C14,10A/250V	TOTAL STATE OF THE PROPERTY OF
CAB-C13-C14-2M-JP	Power Cord C13-C14, 2M/6.5ft Japan PSE mark	Diagram not available

Table 28 Available Power Cords

Product ID (PID)	PID Description	Images
CAB-C13-C14-AC	Power cord, C13 to C14 (recessed receptacle), 10A	ASSUMEY: UNCOMPONDO TO (RELT) NEUTRA (RULE) 250 220
CAB-250V-10A-AR	N5000 AC Power Cable, 10A, 250V, Argentina, 2.5m	Plug: EL 219 (IRAM 2073) ECOnnector: EL 701 (IEC60320/C13) E
CAB-9K10A-AU	N5000 AC Power Cable, 10A, 250V, Australia, 2.5m	Cordset rating: 10 A, 250 V/500 V MAX Length: 2500mm Plug: EL 210 (BS 1363A) 13 AMP fuse
CAB-250V-10A-CN	AC Power Cord - 250V, 10A - PRC	A 2501-50 DE CONTROL D
CAB-9K10A-EU	N5000 AC Power Cable, 10A, 250V, Europe, 2.5m	Plug: Length: 8 ft 2 in. (2.5 m) Connector: VSCC15
CAB-250V-10A-ID	N5000 AC Power Cable, 10A, 250V, India, 2.5m	Plug: Cordset rating 16A, 250V (2500mm) Connector: EL 701
CAB-250V-10A-IS	N5000 AC Power Cable, 10A, 250V, Israel, 2.5m	Cordset rating 10A, 250V/500V MAX (2500 mm) Plug: EL 71B EL 212 ((S-32))

Table 28 Available Power Cords

Product ID (PID)	PID Description	Images
CAB-9K10A-IT	N5000 AC Power Cable, 10A, 250V, Italy, 2.5m	Ordiset rating: 10 A, 250 V Plug: Length: 8 ft 2 in. (2.5 m) Connector C15M (CBI 23-16) CRE0320C15)
CAB-9K10A-SW	N5000 AC Power Cable, 10A, 250V, Switzerland, 2.5m	Plug: Cordset rating: 10 A, 250 V Length: 8 ft. 2 in (2.5 m) Connector: IEC 60320 C15
CAB-9K10A-UK	N5000 AC Power Cable, 10A, 250V, United Kingdom, 2.5m	Cordset rating: 10 A, 250 V/500 V MAX Length: 2500mm Plug: EL 2701 (ES 1363A) 13 AMP fuse
CAB-250V-10A-BR	Power Cord - 250V, 10A - Brazil	2,133.6 2.5
CAB-9K10A-KOR	Power Cord - 125VAC 13A KSC8305 Plug, Korea	Diagram not available
CAB-C13-C14-IN	Power Cord Jumper, C13-C14 Connectors, 1.4 Meter Length, India	Diagram not available
CAB-C13-C14-3M-IN	Power Cord Jumper, C13-C14 Connectors, 3 Meter Length, India	Diagram not available
CAB-48DC-40A-INT	C-Series -48VDC PSU PWR Cord, 3.5M, 3 Wire, 8AWG, 40A (INT)	Diagram not available
CAB-48DC-40A-AS	C-Series -48VDC PSU PWR Cord, 3.5M, 3Wire, 8AWG, 40A (AS/NZ)	Diagram not available

STEP 12 SELECT REVERSIBLE CABLE MANAGEMENT ARM (OPTIONAL)

The reversible cable management arm mounts on either the right or left slide rails at the rear of the server and is used for cable management. Use *Table 29* to order a cable management arm.

Table 29 Cable Management Arm

Product ID (PID)	PID Description
UCSC-CMA-M4	Reversible CMA ball bearing rail kit

STEP 13 SELECT A KVM CABLE

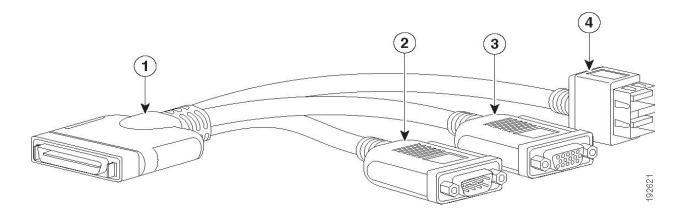
The KVM cable provides a connection into the server, providing a DB9 serial connector, a VGA connector for a monitor, and dual USB 2.0 ports for a keyboard and mouse. With this cable, you can create a direct connection to the operating system and the BIOS running on the server.

The KVM cable ordering information is listed in *Table 30*.

Table 30 KVM Cable

Product ID (PID)	PID Description
N20-BKVM=	KVM cable for server console port

Figure 5 KVM Cable



1	Connector (to server front panel)	3	VGA connector (for a monitor)
2	DB-9 serial connector	4	Two-port USB 2.0 connector (for a mouse and keyboard)

STEP 14 SELECT OPERATING SYSTEM AND VALUE-ADDED SOFTWARE

For more details on supported operating systems and software for this server, see the Hardware & Software Compatibility List (HCL).

Note: PIDs tagged with an asterisk (*) are resell of an OEM vendor's support. They are required to be added to the associated Product License PID.

Select

■ Operating System (*Table 31*



NOTE: VMware is on Compliance Hold. Contact the **Compute-Vmware-Hold@cisco.com** mailer to see if you are allowed to receive VMware Licenses

Table 31 Operating System

Product ID (PID)	PID Description				
Microsoft Windows Server					
MSWS-19-DC16C	Windows Server 2019 Data Center (16 Cores/Unlimited VMs)				
MSWS-19-DC16C-NS	Windows Server 2019 DC (16 Cores/Unlim VMs) - No Cisco SVC				
MSWS-19-ST16C	Windows Server 2019 Standard (16 Cores/2 VMs)				
MSWS-19-ST16C-NS	Windows Server 2019 Standard (16 Cores/2 VMs) - No Cisco SVC				
MSWS-22-ST16C	Windows Server 2022 Standard (16 Cores/2 VMs)				
MSWS-22-ST16C-NS	Windows Server 2022 Standard (16 Cores/2 VMs) - No Cisco SVC				
MSWS-22-DC16C	Windows Server 2022 Data Center (16 Cores/Unlimited VMs)				
MSWS-22-DC16C-NS	Windows Server 2022 DC (16 Cores/Unlim VMs) - No Cisco SVC				
Red Hat					
RHEL-2S2V-1A	Red Hat Enterprise Linux (1-2 CPU,1-2 VN); 1-Yr Support Req				
RHEL-2S2V-3A	Red Hat Enterprise Linux (1-2 CPU,1-2 VN); 3-Yr Support Req				
RHEL-2S2V-5A	Red Hat Enterprise Linux (1-2 CPU,1-2 VN); 5-Yr Support Req				
VMware					
VMW-VSP-STD-1A	VMware vSphere 6 Standard (1 CPU), 1-yr, Support Required				
VMW-VSP-STD-3A	VMware vSphere 6 Standard (1 CPU), 3-yr, Support Required				
VMW-VSP-STD-5A	VMware vSphere 6 Standard (1 CPU), 5-yr, Support Required				
SUSE					

Table 31 (continued)Operating System

Product ID (PID)	PID Description
SLES-2S2V-1A	SUSE Linux Enterprise Svr (1-2 CPU,1-2 VM); 1-Yr Support Req
SLES-2S2V-3A	SUSE Linux Enterprise Svr (1-2 CPU,1-2 VM); 3-Yr Support Req
SLES-2S2V-5A	SUSE Linux Enterprise Svr (1-2 CPU,1-2 VM); 5-Yr Support Req4.0(4b)4.0(4b)
SLES-2S2V-1S	SUSE Linux Enterprise Svr (1-2 CPU,1-2 VM); Prio 1-Yr SnS
SLES-2SUV-3S	SUSE Linux Enterprise Svr (1-2 CPU,Unl VM); Prio 3-Yr SnS
SLES-2SUV-5S	SUSE Linux Enterprise Svr (1-2 CPU,Unl VM); Prio 5-Yr SnS
SLES-2S-HA-1S	SUSE Linux High Availability Ext (1-2 CPU); 1yr SnS
SLES-2S-HA-3S	SUSE Linux High Availability Ext (1-2 CPU); 3yr SnS
SLES-2S-HA-5S	SUSE Linux High Availability Ext (1-2 CPU); 5yr SnS
SLES-2S-GC-1S	SUSE Linux GEO Clustering for HA (1-2 CPU); 1yr Sns
SLES-2S-GC-3S	SUSE Linux GEO Clustering for HA (1-2 CPU); 3yr SnS
SLES-2S-GC-5S	SUSE Linux GEO Clustering for HA (1-2 CPU); 5yr SnS
SLES-2S-LP-1S	SUSE Linux Live Patching Add-on (1-2 CPU); 1yr SnS Required
SLES-2S-LP-3S	SUSE Linux Live Patching Add-on (1-2 CPU); 3yr SnS Required
SLES-2S-LP-1A	SUSE Linux Live Patching Add-on (1-2 CPU); 1yr Support Req
SLES-2S-LP-3A	SUSE Linux Live Patching Add-on (1-2 CPU); 3yr Support Req

STEP 15 SELECT OPERATING SYSTEM MEDIA KIT

Select the optional operating system media listed in *Table 32*.

Table 32 OS Media

Product ID (PID)	PID Description
MSWS-19-ST16C-RM	Windows Server 2019 Stan (16 Cores/2 VMs) Rec Media DVD Only
MSWS-19-DC16C-RM	Windows Server 2019 DC (16Cores/Unlim VM) Rec Media DVD Only

STEP 16 SELECT SERVICE and SUPPORT LEVEL

A variety of service options are available, as described in this section.

Unified Computing Warranty, No Contract

If you have noncritical implementations and choose to have no service contract, the following coverage is supplied:

- Three-year parts coverage.
- Next business day (NBD) onsite parts replacement eight hours a day, five days a week.
- 90-day software warranty on media.
- Ongoing downloads of BIOS, drivers, and firmware updates.

SMARTnet for UCS

For support of the entire Unified Computing System, Cisco offers the Cisco SMARTnet for UCS Service. This service provides expert software and hardware support to help sustain performance and high availability of the unified computing environment. Access to Cisco Technical Assistance Center (TAC) is provided around the clock, from anywhere in the world.

Smart Call Home provides proactive, embedded diagnostics and real-time alerts. The Cisco SMARTnet for UCS Service includes flexible hardware replacement options, including replacement in as little as two hours. There is also access to Cisco's extensive online technical resources to help maintain optimal efficiency and uptime of the unified computing environment. You can choose a desired service listed in *Table 33*.

Table 33 Cisco SMARTnet for UCS Service

Product ID (PID)	On Site?	Description
CON-PREM-S3260BSE	Yes	ONSITE 24X7X2 UCS S3260 Server
CON-OSP-S3260BSE	Yes	ONSITE 24X7X4 UCS S3260 Server
CON-OSE-S3260BSE	Yes	ONSITE 8X5X4 UCS S3260 Server
CON-OS-S3260BSE	Yes	ONSITE 8X5XNBD UCS S3260 Server
CON-S2P-S3260BSE	No	SMARTNET 24X7X2 UCS S3260 Server
CON-SNTP-S3260BSE	No	SMARTNET 24X7X4 UCS S3260 Server
CON-SNTE-S3260BSE	No	SMARTNET 8X5X4 UCS S3260 Server
CON-SNT-S3260BSE	No	SMARTNET 8X5XNBD UCS S3260 Server

SMARTnet for UCS Hardware Only Service

For faster parts replacement than is provided with the standard Cisco Unified Computing System warranty, Cisco offers the Cisco SMARTnet for UCS Hardware Only Service. You can choose from two levels of advanced onsite parts replacement coverage in as little as four hours. SMARTnet for UCS Hardware Only Service provides remote access any time to Cisco support professionals who can determine if a return materials authorization (RMA) is required. You can choose a service listed in *Table 34*.

Table 34 SMARTnet for UCS Hardware Only Service

Product ID (PID)	Service Level GSP	On Site?	Description
CON-UCW7-S3260BSE	UCW7	Yes	UC PLUS 24X7X4OS UCS S3260 Server
CON-UCW5-S3260BSE	UCW5	Yes	UC PLUS 8X5XNBDOS UCS S3260 Server

Unified Computing Partner Support Service

Cisco Partner Support Service (PSS) is a Cisco Collaborative Services service offering that is designed for partners to deliver their own branded support and managed services to enterprise customers. Cisco PSS provides partners with access to Cisco's support infrastructure and assets to help them:

- Expand their service portfolios to support the most complex network environments
- Lower delivery costs
- Deliver services that increase customer loyalty

Partner Unified Computing Support Options enable eligible Cisco partners to develop and consistently deliver high-value technical support that capitalizes on Cisco intellectual assets. This helps partners to realize higher margins and expand their practice.

PSS is available to all Cisco PSS partners, but requires additional specializations and requirements. For additional information, see the following URL:

www.cisco.com/go/partnerucssupport

The two Partner Unified Computing Support Options include:

- Partner Support Service for UCS
- Partner Support Service for UCS Hardware Only

Partner Support Service for UCS provides hardware and software support, including triage support for third party software, backed by Cisco technical resources and level three support. See *Table 35*.

Table 35 Partner Support Service for UCS

Product ID (PID)	Service Level GSP	On Site?	Description
CON-PSJ1-S3260BSE	PSJ1	No	UCS SUPP PSS 8X5XNBD UCS S3260 Server
CON-PSJ2-S3260BSE	PSJ2	No	UCS SUPP PSS 8X5X4 UCS S3260 Server
CON-PSJ3-S3260BSE	PSJ3	No	UCS SUPP PSS 24X7X4 UCS S3260 Server
CON-PSJ4-S3260BSE	PSJ4	No	UCS SUPP PSS 24X7X2 UCS S3260 Server
CON-PSJ6-S3260BSE	PSJ6	Yes	UCS SUPP PSS 8X5X4 Onsite UCS S3260 Server
CON-PSJ7-S3260BSE	PSJ7	Yes	UCS SUPP PSS 24X7X4 Onsite UCS S3260 Server
CON-PSJ8-S3260BSE	PSJ8	Yes	UCS SUPP PSS 24X7X2 Onsite UCS S3260 Server

Partner Support Service for UCS Hardware Only provides customers with replacement parts in as little as two hours. See *Table 36*.

Table 36 Partner Support Service for UCS (Hardware Only)

Product ID (PID)	Service Level GSP	On Site?	Description	
CON-PSW2-S3260BSE	PSW2	No	UCS W PL PSS 8X5X4 UCS S3260 Server	
CON-PSW3-S3260BSE	PSW3	No	UCS W PL PSS 24X7X4 UCS S3260 Server	
CON-PSW4-S3260BSE	PSW4	No	UCS W PL PSS 24X7X2 UCS S3260 Server	
CON-PSW6-S3260BSE	PSW6	Yes	UCS W PL PSS 8X5XX4 Onsite UCS S3260 Server	
CON-PSW7-S3260BSE	PSW7	Yes	UCS W PL PSS 24X7X4 Onsite UCS S3260 Server	

Cisco Combined Services

Combined Services makes it easier to purchase and manage required services under one contract. SMARTnet services for UCS help increase the availability of your vital data center infrastructure and realize the most value from your unified computing investment. The more benefits you realize from the Cisco Unified Computing System (Cisco UCS), the more important the technology becomes to your business. These services allow you to:

- Optimize the uptime, performance, and efficiency of your UCS
- Protect your vital business applications by rapidly identifying and addressing issues

- Strengthen in-house expertise through knowledge transfer and mentoring
- Improve operational efficiency by allowing UCS experts to augment your internal staff resources
- Enhance business agility by diagnosing potential issues before they affect your operations

Unified Computing Drive Retention Service

With the Cisco Unified Computing Drive Retention (UCDR) Service, you can obtain a new disk drive in exchange for a faulty drive without returning the faulty drive. In exchange for a Cisco replacement drive, you provide a signed Certificate of Destruction (CoD) confirming that the drive has been removed from the system listed, is no longer in service, and has been destroyed.

Sophisticated data recovery techniques have made classified, proprietary, and confidential information vulnerable, even on malfunctioning disk drives. The UCDR service enables you to retain your drives and ensures that the sensitive data on those drives is not compromised, which reduces the risk of any potential liabilities. This service also enables you to comply with regulatory, local, and federal requirements.

If your company has a need to control confidential, classified, sensitive, or proprietary data, you might want to consider one of the Drive Retention Services listed in *Table 37*, *Table 38*, or *Table 39*.



NOTE: Cisco does not offer a certified drive destruction service as part of this service.

Table 37 Drive Retention Service Options

Service Description	Service Program Name	Service Level GSP	Service Level	Product ID (PID)
SMARTnet for UCS Service with Drive	UCS DR	UCSD7	24x7x4 Onsite	CON-UCSD7-S3260BSE
Retention	UCS DR	UCSD5	8x5xNBD Onsite	CON-UCSD5-S3260BSE
SMARTnet for UCS	LICC LIVE DD	UCWD7	24x7x4 Onsite	CON-UCWD7-S3260BSE
HW ONLY+Drive Retention	UCS HW+DR	UCWD5	8x5xNBD Onsite	CON-UCWD5-S3260BSE

Table 38 Drive Retention Service Options for Partner Support Service

Service Description	Service Level GSP	Service Level	Product ID (PID)
Partner Support Service	PSJD6	8x5x4 Onsite	CON-PSJD6-S3260BSE
for UCS Drive Retention	PSJD7	24x7x4 Onsite	CON-PSJD7-S3260BSE

Table 39 Drive Retention Service Options for Partner Support Service (Hardware Only)

Service Description	Service Level GSP	Service Level	Product ID (PID)
Partner Support Service	PSWD6	8x5x4 Onsite	CON-PSWD6-S3260BSE
for UCS Drive Retention Hardware only	PSWD7	24x7x4 Onsite	CON-PSWD7-S3260BSE

For more service and support information, see the following URL:

http://www.cisco.com/en/US/services/ps2961/ps10312/Unified_Computing_Services_Overview.pdf

For a complete listing of available services for Cisco Unified Computing System, see this URL:

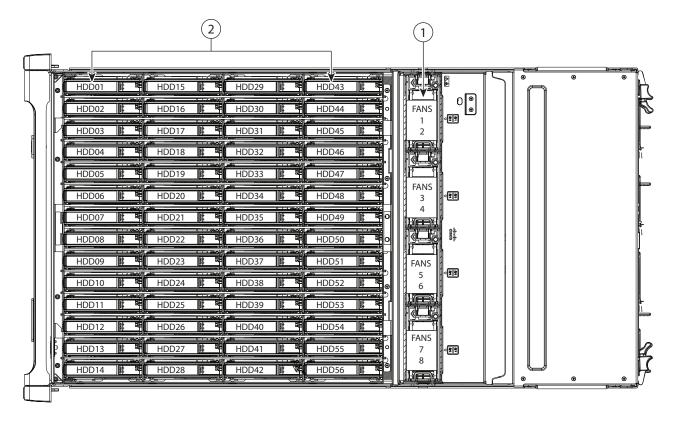
http://www.cisco.com/en/US/products/ps10312/serv_group_home.html

SUPPLEMENTAL MATERIAL

CHASSIS

An internal view of the Cisco UCS S3260 chassis with the top cover removed is shown in *Figure 6*.

Figure 6 Cisco UCS S3260 Server With Top Cover Off



2

- Fan modules (four, hot-swappable)

 Each fan module contains two fans. Even numbers are upper fans, odd numbers are lower fans.
- Internal drive bays (up to 56 3.5-inch drives, hot-swappable)

RAID CONTROLLER

RAID levels supported by the 12 Gbps RAID controller (UCS-S3260-DRAID) are as follows:

- JBOD
- RAID 0 uses striping to provide high data throughput, especially for large files in an environment that does not require fault tolerance.
- RAID 1 uses mirroring so that data written to one drive is simultaneously written to another drive which is good for small databases or other applications that require small capacity, but complete data redundancy.
- RAID 5 uses disk striping and parity data across all drives (distributed parity) to provide high data throughput, especially for small random access.
- RAID 6 uses distributed parity, with two independent parity blocks per stripe, and disk striping. A RAID 6 virtual drive can survive the loss of two drives without losing data. A RAID 6 drive group, which requires a minimum of three drives, is similar to a RAID 5 drive group. Blocks of data and parity information are written across all drives. The parity information is used to recover the data if one or two drives fail in the drive group.
- A RAID 00 drive group is a spanned drive group that creates a striped set from a series of RAID 0 drive groups.
- RAID 10 a combination of RAID 0 and RAID 1, consists of striped data across mirrored spans. A RAID 10 drive group is a spanned drive group that creates a striped set from a series of mirrored drives. RAID 10 allows a maximum of eight spans. You must use an even number of drives in each RAID virtual drive in the span. The RAID 1 virtual drives must have the same stripe size. RAID 10 provides high data throughput and complete data redundancy but uses a larger number of spans.
- RAID 50 a combination of RAID 0 and RAID 5, uses distributed parity and disk striping. A RAID 50 drive group is a spanned drive group in which data is striped across multiple RAID 5 drive groups. RAID 50 works best with data that requires high reliability, high request rates, high data transfers, and medium-to-large capacity.
- RAID 60 a combination of RAID 0 and RAID 6, uses distributed parity, with two independent parity blocks per stripe in each RAID set, and disk striping. A RAID 60 virtual drive can survive the loss of two drives in each of the RAID 6 sets without losing data. It works best with data that requires high reliability, high request rates, high data transfers, and medium-to-large capacity.
- The maximum number of drives per RAID Groups is 32
- The maximum number of virtual drives allowed is 64

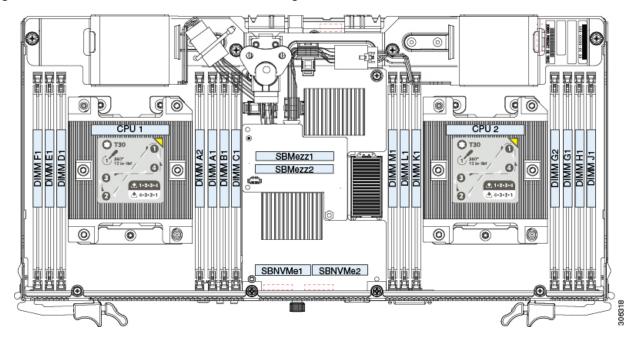
CPUs and DIMMs

S3260 M5 Server Node Physical Layout

Figure 7 shows the DIMM sockets and how they are numbered on an S3260 M5 server node board.

- A server node has 14 DIMM sockets (7 for each CPU).
- Channels are labeled with letters as shown in the following figure. For example, channel A consists of DIMM sockets A1 and A2.
- Channels A and G use two DIMMs per channel (DPC); all other channels use one DPC.

Figure 7 S3260 M5 DIMM and CPU Numbering



Memory Population Rules

- For optimal performance, spread DIMMs evenly across both CPUs and all channels. Populate the DIMM slots of each CPU identically.
- For optimal performance, populate DIMMs in the order shown in *Table 40*, depending on the number of DIMMs per CPU.



NOTE: The table below lists recommended configurations (2, 4, 6, or 7 DIMMs per CPU). Using 5 DIMMs per CPU is not recommended.

Table 40 DIMM Population Order

Number of DIMMs per CPU (Recommended Configurations)	Populate (CPU 1 Slots	Populate CPU 2 Slots		
	Blue #1 Slots	Black #2 Slot	Blue #1 Slots	Black #2 Slot	
2	(A1, B1)	-	(G1, H1)	-	
4	(A1, B1); (D1, E1)	-	(G1, H1); (K1, L1)	-	
6	(A1, B1); (C1, D1); (E1, F1)	-	(G1, H1); (J1, K1); (L1, M1)	-	
7	(A1, B1); (C1, D1); (E1, F1)	(A2)	(G1, H1); (J1, K1); (L1, M1)	(G2)	

Table 41 shows the DIMM mixing rules.

Table 41 DIMM Mixing Rules

DIMM Parameter	DIMMs in the same Channel	DIMMs in the Same Bank
DIMM capacity	You can mix different capacity DIMMs in the same channel (for example, A1, A2).	You can mix different capacity DIMMs in the same bank (for example, A1, B1, C1).
		However, for optimal performance DIMMs in the same bank should have the same capacity.
DIMM speed	You can mix speeds, but DIMMs will run at the speed of the slowest DIMMs/CPUs installed in the channel.	You can mix speeds, but DIMMs will run at the speed of the slowest DIMMs/CPUs installed in the bank.
DIMM type	You cannot mix DIMM types in a channel.	You cannot mix DIMM types in a bank.

- The DIMM/PMem combination guidelines are as follows:
 - All DDR4 DIMMs populated in the DIMM slots must be the same size.
 - For app direct mode If you select a PMem, you must select 12 identical DIMMs (6 per CPU) and memory mode you should select 4 identical DIMMs per CPU
 - For app direct mode If you select PMem, you must identical DIMMs, one for each CPU and for memory mode 2 identical PMem per CPU and 4 identical DIMMs per CPU.
 - Using non-Cisco supported hardware configurations may result in slower performance or a non-supported warning during bootup.

Internal Drive Population Guidelines

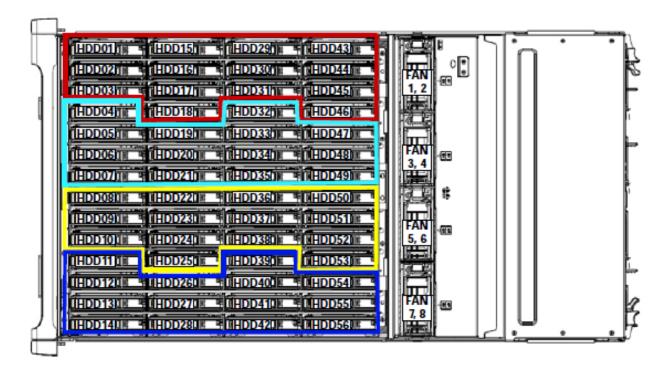
The system has 56 internal drive bays in the main chassis. *Figure 8* shows the internal drive bay numbering. When populating internal drives, follow these guidelines:

- Populate drive bays as follows:
 - Populate HDDs starting from the lowest-numbered bays to the highest. Populate row 1 14, then row 15 28, and so on.
 - Populate all other drives starting from the highest-numbered bays to the lowest. Populate bay 56, then bay 55, and so on.

For example, a system with 36 HDDs and 2 SSDs should have the HDDs in bays 1 - 36 and the SSD drives in bays 56 and 55.

■ The four colored boxes shown in *Figure 8* represent the four power groups in which the power is distributed for the drive bays. This might be useful for troubleshooting power rail problems.

Figure 8 Internal Drive Bay Numbering



SPARE PARTS

This section lists the upgrade and servicing-related parts you may need during the life of your server. Some of these parts are configured with every server, and some may be ordered when needed or may be ordered and kept on hand as spares for future use. See *Table 42*

Table 42 Upgrade and Servicing-related Parts for Cisco UCS S3260 Server

Spare Product ID (PID)	Descriptions
Base Chassis	
UCSC-C3X60-BASE=	UCS Cisco S3260 Base Chassis FRU Spare
UCSC-C3260-SIOC=	Cisco UCS S3260 System IO Controller with VIC 1380 included
UCS-S3260-PCISIOC=	UCS S3260 PCIe SIOC
UCSC-PSU1-1050W=	Cisco UCS S3260 1050W (AC) Power Supply Unit
UCSC-PSUV2-1050DC=	Cisco UCS S3260 1050W (DC) Power Supply Unit
UCSC-C3X60-FANM=	Cisco UCS S3260 Fan module containing 2x80mm fans FRU
N20-BKVM=	KVM local IO cable for UCS servers console port
UCSC-C3X60-RAIL=	UCS S3260 Rack Rails Kit
UCSC-C3X60-SBLKP=	Cisco UCS S3260 SIOC blanking plate
UCSC-C3X60-BLKP=	Cisco UCS S3260 Server Node blanking plate (needed if server node slot 2 is empty)
UCSC-MRAID-SC=	Supercap for Cisco 12G SAS Modular Raid controller for M3, M4 and M5 Server Nodes
N20-BKVM=	KVM local IO cable for UCS servers console port
M5 Server Node	
UCS-S3260-M5SRB-U	UCS S3260 M5 Server Node based Configurable Spare
UCS-S3260-M5SBI-U	UCS S3260 M5 Server Node and I/O Configurable Spare
UCS-S3260-M5SRB=	UCS S3260 M5 Server Node for Intel Scalable CPUs
UCS-S3260-DHBA=	UCS S3260 Dual Pass Through
UCS-S3260-DRAID=	UCS S3260 Dual Raid Controller based on Broadcom 3316 2G ROC
UCS-S3260-M5HS=	UCS S3260 M5 Server Node Heat Sink
UCS-S3260-NVMSLD1=	UCS S3260 NVMe Sled for Server Node for Dual NVMes
UCS-S3260-NVMW19T=	1.9TB 2.5in U.2 WD SN640 NVMe Med. Perf. Value Endurance

Table 42 Upgrade and Servicing-related Parts for Cisco UCS S3260 Server (continued)

Spare Product ID (PID)	Descriptions	
UCS-S3260-NVMW64T=	6.4TB 2.5in U.2 WD SN640 NVMe Med. Perf. High Endurance	
UCS-S3260-NVMM64T=	6.4TB 2.5" Micron 7450 NVMe High Perf High Endurance S3260	
UCS-S3260-NVMM76T=	7.6TB 2.5" Micron 7450 NVMe High Perf Med Endurance S3260	
UCS-S3260-NVMM38T=	3.8TB 2.5" Micron 7450 NVMe High Perf Med Endurance S3260	
UCS-S3260-NVMM19T=	1.9TB 2.5" Micron 7450 NVMe High Perf Med Endurance S3260	
UCS-CPU-TIM=	CPU thermal interface material syringe for M5 server HS seal ¹	
Memory		
UCS-ML-128G4RW	128GB DDR4-3200MHz LRDIMM 4Rx4 (16Gb)	
UCS-MR-X64G2RW	64GB DDR4-3200MHz RDIMM 2Rx4 (16Gb)	
UCS-MR-X32G2RW	32GB DDR4-3200MHz RDIMM 2Rx4 (8Gb)	
UCS-MR-X16G1RW	16GB DDR4-3200MHz RDIMM 1Rx4 (8Gb)	
IO Expander (For Add-on to	Server Node) ²	
UCS-S3260-IOE2=	Cisco UCS S3260 IO Expander Version 2	
UCSC-C3K-M4IOTOOL=	Cisco UCS C3000 I/O Expander Alignment Tool	
UCS-S3260-IOLID=	Cisco UCS S3260 IO Lid (Need to order if ordering UCSC-C3K-M4IO=	
UCS-S3260-NVMW16=	1.6TB 2.5in U.2 WD SN840 NVMe Extreme Perf. High Endurance	
UCS-S3260-NVMW32=	3.2TB 2.5in U.2 WD SN840 NVMe Extreme Perf. High Endurance	
UCS-S3260-NVMW64=	6.4TB 2.5in U.2 WD SN840 NVMe Extreme Perf. High Endurance	
UCSC-GPU-T4-16=	NVIDIA T4 PCIE 75W 16GB	
PCIe SIOC (Ordered as spare)		
UCS-S3260-PCISIOC=	UCS S3260 PCIe SIOC	
UCS-S3260-NVMSLD2=	UCS S3260 PCIe SIOC NVMe Sled	
UCSC-PCIE-C25Q-04=	Cisco UCS VIC 1455 Quad Port 10/25G SFP28 CNA PCIE	
UCSC-PCIE-IRJ45=	Intel i350 Quad Port 1Gb Adapter	
N2XX-AIPCI01=	Intel X520 Dual Port 10Gb SFP+ Adapter	
UCSC-PCIE-ID25GF=	Intel XXV710-DA2 10 Dual Port 25G NIC	
UCSC-PCIE-ID40GF=	Intel XL710 Dual Port 40G QSFP+ NIC	
UCSC-PCIE-QD40GF=	Qlogic QL45412H Dual Port 40G NIC	
UCSC-PCIE-ID40GF=	Intel XL710 Dual Port 40G QSFP+ NIC	

Table 42 Upgrade and Servicing-related Parts for Cisco UCS S3260 Server (continued)

Spare Product ID (PID)	Descriptions
UCSC-PCIE-IQ10GF=	Intel X710 Quad Port 10G SFP+ NIC
UCSC-PCIE-QD16GF=	Qlogic QLE2692 Dual Port 16G FC HBA
UCSC-PCIE-C100-04=	Cisco UCS VIC 1495 Dual Port 100G QSFP28 CNA PCIe
Drive Bundles: 14-Drive Bu	ndles
UCS-S3260-14HD2=	UCS S3260 1 row of 2 TB NL-SAS drives (14 total) 28 TB raw (Pack of 14 UCSC-S3260-HD2T)
UCS-S3260-14HD4=	UCS S3260 1 row of 4 TB 512n NL-SAS drives (14 total) 56 TB raw (Pack of 14 UCSC-C3K-HD4TB)
UCS-C3K-14HD6E=	UCS S3260 1 row of 6 TB 512e NL-SAS drives (14 total) 84 TB (Pack of 14 UCS-C3K-6TEM)
UCSC-C3X60-14HD6=	UCS S3260 1 row of 6 TB 4Kn NL-SAS drives (14 total) 84 TB raw (Pack of 14 UCSC-C3X60-HD6TB)
UCS-S3260-14HD8=	S3260 1row of 8 TB (4Kn HGST UE10 SAS 7200RPM(14Total: 112TB) (Pack of 14 UCS-S3260-HD8TB)
UCS-S3260-14HD8A=	UCS S3260 1row of drives 14x8TB NL-SAS 7200RPM (Total 112TB) (Pack of 14 UCS-S3260-HD8TA)
UCS-S3260-14HD12=	UCS S3260 Single row of drives containing 14x 12TB 4Kn (NL-SAS 7.2K) Drives 168TB Total (Pack of 14 UCS-S3260-HD12T)
UCS-S-14HD12K9=	UCS S3260 1row of drives 14x 12TB Total: 168TB (Pack of 14 UCS-S-HD12TK9)
UCS-S3260-14HD6K9=	UCS S3260 1row of 14 x 6TB SED NL-SAS 7200 (14Total) 84TB (Pack of 6UCS-C3K-HD6TK9)
UCS-S3260-14HD14=	UCS S3260 1row of drives 14x 14TB SAS3 Total: 196TB (Pack of UCS-S3260-HD14T)
UCS-S3260-14HD16=	UCS S3260 1row of drives 14x 16TB SAS3 Total: 224TB (Pack of
	UCS-S3260-HD16T)
UCS-S3260-HDW16T=	UCS S3260 16TB WD NL-SAS 7200RPM 12Gb HDD wCarrier-Top Load
Individual Top Load Drives	
UCSC-S3260-HD2T=	CS S3260 2 TB 512n NL-SAS 7200 RPM 12 Gbs HDD w Carrier- Top Load
UCSC-C3K-HD4TB=	UCS S3260 4 TB 512n NL-SAS 7200 RPM 12 Gbs HDD w Carrier- Top Load
UCS-C3K-6TEM=	Cisco UCS S3260 6 TB (512e) Top Load
UCSC-C3X60-HD6TB=	UCS C3X60 6 TB 12Gbps NL-SAS 7200RPM HDD w carrier- Rear-load
UCS-C3K-HD6TK9=	Cisco UCS C3000 6TB 4Kn Self Encrypt Top Load

Table 42 Upgrade and Servicing-related Parts for Cisco UCS S3260 Server (continued)

Spare Product ID (PID)	Descriptions
UCS-S3260-HD8TA=	8 TB 12G SAS 7.2K RPM LFF HDD (4K)
UCS-S3260-HD12T=	UCS C3000 12TB NL-SAS 7200 RPM 12 Gbs HDD w Carrier- Top Load
UCS-S-HD12TK9=	UCS S3260 12TB (4Kn) 7.2K RPM SED Drives Top Load
UCS-S3260-HD14T=	UCS S3260 14TB NL-SAS 7200 RPM 12Gb HDD w Carrier- Top Load
UCS-S3260-HDT14T=	UCS S3260 14TB Tosh NL-SAS7200RPM 12Gb HDD wCarrier-Top Load
UCS-S3260-HD10TA=	UCS S3260 14TB Tosh NL-SAS7200RPM 12Gb HDD wCarrier-Top Load
Rear Drives (Order the Disk	Expansion Tray Separately)
UCS-S3260-HD2TR=	UCS S3260 2 TB NL-SAS 512n 7200 RPM 12Gb HDD w Carrier- Rear Load
UCS-C3K-HD4TBRR=	UCS S3260 4 TB 512n NL-SAS 7200 RPM 12Gb HDD w Carrier- Rear Load
UCS-C3K-HD6TRK9=	Cisco UCS C3000 6TB 4Kn Self Encrypt Rear Load
UCS-C3K-6TREM=	Cisco UCS S3260 6 TB (512e) Rear Load
UCSC-C3X60-6TBRR=	UCS C3X60 6 TB 12Gbps NL-SAS 7200RPM HDD w carrier- Rear-load
UCS-S3260-HD8TARR=	UCS 8 TB 12G SAS 7.2K RPM LFF HDD (4K)
UCS-S3260-HD14TR=	UCS S3260 14TB NL-SAS 7200 RPM 12Gb HDD w Carrier-Rear Load
UCS-S3260-HDT14TR=	UCS S3260 14TB Tosh NL-SAS7200RPM 12Gb HDDwCarrier-Rear Load
UCS-S3260-HDW16TR=	UCS S3260 16TB WD NL-SAS 7200RPM 12Gb HDD wCarrier-Rear Load
UCS-S3260-HDW18TR=	18TB NL-SAS 7200 RPM 12Gb HDD wCarrier- Rear Load
UCS-S3260T-HD8TA=	8TB 12G SAS 7.2K RPM LFF HDD (4K)
UCS-S3260-HDS18T=	18TB 12G SAS 7.2K RPM LFF HDD(4K) wCarrier- Top Load
UCS-S3260-HDW20TR=	20TB 12G SAS 7.2K RPM LFF HDD(4K) wCarrier- Rear Load
UCS-S3260-HDW20TR=	20TB 12G SAS 7.2K RPM LFF HDD(4K) wCarrier- Rear Load
UCS-S3260-HDW22TR=	22TB 12G SAS 7.2K RPM LFF HDD(4K) wCarrier- Rear Load
UCS-S3260-HD12TR=	UCS C3000 12 TB NL-SAS 7200 RPM 12Gb HDD w Carrier- Rear Load
UCS-S-HD12TRK9=	UCS S3260 12TB (4Kn) 7.2K RPM SED Drives Rear Load
UCS-S3260-10TARR=	UCSC S3260 10TB NL-SAS 4K for Rear Load
SSD Drives	
UCS-S3260-3KSD8 =	Cisco UCS S3620 Top Load 3X 800G SSD
UCS-S3260-3KASD16=	Cisco UCS S3260 Top Load 3X 1.6TB SSD
UCS-S3260-3KASD32=	Cisco UCS S3260 Top Load 3X 3.2TB SSD

Table 42 Upgrade and Servicing-related Parts for Cisco UCS S3260 Server (continued)

Spare Product ID (PID)	Descriptions
UCS-S3260-3XSSD8=	Cisco UCS S3260 Top Load 3X 800G SSD
UCS-S3260-3XSSD16=	Cisco UCS S3260 Top Load 3X 1.6TB SSD
UCS-S3260-3XSSD32=	Cisco UCS S3260 Top Load 3X 3.2TB SSD
HDD Drives	
UCS-C3K-HD4TB=	UCS S3260 4TB NL-SAS 7.2K RPM 12Gb w Carrier
UCS-S3260-HD2T=	UCS S3260 2TB NL-SAS 7.2K RPM 12Gb w Carrier
UCS-C3K-6TEM=	Cisco UCS S3260 6TB (512e)
UCS-S3260-HD14T=	UCS S3260 14TB NL-SAS 7.2K RPM 12Gb HDD w Carrier
UCS-S3260-HD12T=	UCS S3260 12TB NL-SAS 4Kn 7.2K SAS 12Gb w Carrier
UCS-S3260-HD8TA=	8TB 12G SAS 7.2K RPM LFF HDD (4K)
UCSC-C3X60-HD6TB=	UCS S3260 6TB 12Gbps NL-SAS 7.2K RPM with HDD carrier
Boot Drives	
UCS-S3260-G3SD24=	UCS S3260 240 GB Boot SSD (Micron 6G SATA)
UCS-S3260-G3SD48=	UCS S3260 480 GB Boot SSD (Micron 6G SATA)
UCS-S3260-G3SD160=	UCS S3260 1.6 TB Boot SSD (Micron 6G SATA)
UCS-S-MSD960GBK9=	Cisco UCS S3620 960G SATA SED Boot SSD
UCS-S3260-G3SD24G=	UCS S3260 240G Boot SSD (Micron 6G SATA)
UCS-S3260-G3SD48G=	UCS S3260 480G Boot SSD (Micron 6G SATA)
SED Drives	
UCS-C3K-HD6TK9=	Cisco UCS S3260 6 TB 4Kn SED Top Load K9
UCS-C3K-HD6TRK9=	Cisco UCS S3260 6 TB 4Kn SED Rear Load K9
UCS-C3K-BSD48K9 =	UCS S3260 480 GB SATA SSD Self Encrypted Boot K9
UCS-S-HD12TK9=	UCS S3260 12TB (4Kn) 7.2K RPM SED Drives FIPS140-2 Top Load

Notes

- 1. This part is included with the purchase of options or spare CPU or CPU Processors kit. Note that each CPU requires an entire syringe.
- 2. IO Expander can be ordered in the field, though CIMC and UCSM will need to be reconfigured due to moving the Main Server Node and boot drives into a different slot.

System I/O Controller Blanking Panel

A system I/O controller blanking panel (UCSC-C3X60-SBLKP) must be installed if you remove a System I/O controller from the Cisco UCS S3260 server. This panel is required to maintain system temperatures at safe operating levels, and to keep dust away from system components.

UPGRADING OR REPLACING CPUS



NOTE: Before servicing any CPU, shut down the server node by using the software interface or by pressing the node power button, then remove the server node from the system.

To replace an existing CPU, follow these steps:

- (1) Have the following tools and materials available for the procedure:
 - T-30 Torx driver—Supplied with replacement CPU.
 - #1 flat-head screwdriver—Supplied with replacement CPU.
 - CPU assembly tool—Supplied with replacement CPU. Can be ordered separately as Cisco PID UCS-CPUAT=.
 - Heatsink cleaning kit—Supplied with replacement CPU. Can be ordered separately as Cisco PID UCSX-HSCK=.
 - Thermal interface material (TIM)—Syringe supplied with replacement CPU.Can be ordered separately as Cisco PID UCS-CPU-TIM=.
- (2) Order the appropriate replacement CPU from SELECT SERVER NODE, page 13.
- (3) Carefully remove and replace the CPU and heatsink in accordance with the instructions found in "Cisco UCS S3260 M5 Server Node For Cisco UCS S3260 Storage Server Service Note," found at:

https://www.cisco.com/c/en/us/td/docs/unified_computing/ucs/s/hw/S3260M5/install/S3260M5/S3260M5_chapter_010.html#task_j5g_bzp_hz.

To add a new CPU, follow these steps:

- (1) Have the following tools and materials available for the procedure:
 - T-30 Torx driver—Supplied with new CPU.
 - #1 flat-head screwdriver—Supplied with new CPU
 - CPU assembly tool—Supplied with new CPU.Can be ordered separately as Cisco PID UCS-CPUAT=
 - Thermal interface material (TIM)—Syringe supplied with replacement CPU.Can be ordered separately as Cisco PID UCS-CPU-TIM=
- (2) Order the appropriate new CPU from SELECT SERVER NODE, page 13.
- (3) Order one heat sink for each new CPU. Order PID UCS-S3260-M5HS= for the M5.
- (4) Carefully remove and replace the CPU and heatsink in accordance with the instructions found in "Cisco UCS S3260 M5 Server Node For Cisco UCS S3260 Storage Server Service Note," found at:

https://www.cisco.com/c/en/us/td/docs/unified_computing/ucs/s/hw/S3260M5/install/S3260M5/S3260M5_chapter_010.html.

UPGRADING OR REPLACING MEMORY

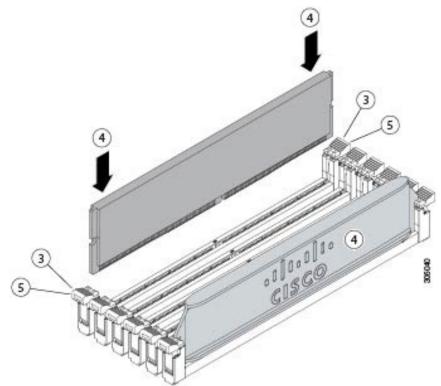


NOTE: Before servicing any DIMM, shut down the server node by using the software interface or by pressing the node power button, then remove the server node from the system.

To add or replace DIMMs or PMem, follow these steps:

- (1) Order new DIMMs or PMem as needed from SELECT SERVER NODE, page 13.
- (2) Order DIMM/PMem blanks as needed (PID UCS-DIMM-BLK=)
- (3) Open both connector latches and remove or replace the DIMM/PMem or blank as needed.

Figure 9 Replacing Memory



(4) Press evenly on both ends of the DIMM/PMem until it clicks into place in its slot.



NOTE: Ensure that the notch in the DIMM/PMem aligns with the slot. If the notch is misaligned, it is possible to damage the DIMM/PMem, the slot, or both.

(5) Press the connector latches inward slightly to seat them fully.

(6) Populate all slots with a DIMM, PMem, or DIMM blank. A slot cannot be empty.

For additional details on replacing or upgrading DIMMs, see ""Cisco UCS S3260 M5 Server Node For Cisco UCS S3260 Storage Server Service Note," found at: https://www.cisco.com/c/en/us/td/docs/unified_computing/ucs/s/hw/S3260M5/install/S3260 M5/S3260M5_chapter_010.html.

DISCONTINUED EOS/EOL PRODUCTS

Table 43 lists the parts that were previously available for this product and are no longer sold. Please refer to the following EOL bulletin links to determine if the part is still supported and if there is a replacement part.

https://www.cisco.com/c/en/us/products/collateral/servers-unified-computing/ucs-c-series-rack-servers/eos-eol-notice-c51-740779.html

https://www.cisco.com/c/en/us/products/collateral/servers-unified-computing/ucs-c-series-rack-servers/eos-eol-notice-c51-741895.html

https://www.cisco.com/c/en/us/products/collateral/servers-unified-computing/ucs-c-series-rack-servers/eos-eol-notice-c51-740780.html

https://www.cisco.com/c/en/us/products/collateral/servers-unified-computing/ucs-c-series-rack-servers/eos-eol-notice-c51-741234.html

https://www.cisco.com/c/en/us/products/collateral/servers-unified-computing/ucs-c-series-rack-servers/eos-eol-notice-c51-742012.html

https://www.cisco.com/c/en/us/products/servers-unified-computing/ucs-c-series-rack-servers/eos-eol-no tice-c 51-743145.html

https://www.cisco.com/c/en/us/products/collateral/servers-unified-computing/ucs-c-series-rack-servers/eos-eol-notice-c51-742823.html

https://www.cisco.com/c/en/us/products/collateral/servers-unified-computing/ucs-c-series-rack-servers/eos-eol-notice-c51-743558.html

https://www.cisco.com/c/en/us/products/collateral/servers-unified-computing/ucs-c-series-rack-servers/eos-eol-notice-c51-743832.html

https://www.cisco.com/c/en/us/products/collateral/servers-unified-computing/ucs-c-series-rack-servers/eos-eol-notice-c51-741644.html

https://www.cisco.com/c/en/us/products/collateral/servers-unified-computing/ucs-c-series-rack-servers/eos-eol-notice-c51-744204.html

https://www.cisco.com/c/en/us/products/collateral/hyperconverged-infrastructure/hyperflex-hx-series/eos-eol-notice-c51-2451489.html

https://www.cisco.com/c/en/us/products/collateral/servers-unified-computing/ucs-c-series-rack-servers/unified-computing-accessories-eol.html

https://www.cisco.com/c/en/us/products/collateral/servers-unified-computing/ucs-c-series-rack-servers/eos-eol-notice-c51-2412151.html

https://www.cisco.com/c/en/us/products/collateral/servers-unified-computing/ucs-c-series-rack-servers/unified-computing-accessories-eol.ht

https://www.cisco.com/c/en/us/products/collateral/servers-unified-computing/ucs-c-series-rack-servers/select-ucs-accessories-eol.html

https://www.cisco.com/c/en/us/products/collateral/servers-unified-computing/ucs-c-series-rack-servers/select-ucs-accessories-eol.html

https://www.cisco.com/c/en/us/products/collateral/servers-unified-computing/ucs-c-series-rack-servers/eos-eol-notice-c51-743832.html

Table 43 EOS/EOL Products

EOS option PID	Description	
Server Node for M4		
UCSC-C3K-M4SRB	UCS S3260 M4 Server Node for Intel E5-2600 v4	
IO expander		
UCSC-C3K-M4IO	Cisco UCS C3000 I/O Expander for C3000 Server Blade	
UCSC-C3K-M4IO	Cisco UCS C3000 I/O Expander for C3000 Server Blade	
Memory DIMMs		
UCS-ML-1X644RV-A	64GB DDR4-2400-MHz LRDIMM/PC4-19200/quad rank/x4/1.2v	
UCS-MR-1X322RV-A	32GB DDR4-2400-MHz RDIMM/PC4-19200/dual rank/x4/1.2v	
UCS-MR-1X161RV-A	16GB DDR4-2400-MHz RDIMM/PC4-19200/single rank/x4/1.2v	
CPUs		
UCS-CPU-E52695E	2.10 GHz E5-2695 v4/120W 18C/45MB Cache/DDR4 2400MHz	
UCS-CPU-E52680E	2.40 GHz E5-2680 v4/120W 14C/35MB Cache/DDR4 2400MHz	
UCS-CPU-E52650E	2.20 GHz E5-2650 v4/105W 12C/30MB Cache/DDR4 2400MHz	
UCS-CPU-E52640E	2.40 GHz E5-2640 v4/90W 10C/25MB Cache/DDR4 2133 MHz	
UCS-CPU-E52620E	2.10 GHz E5-2620 v4/85W 8C/20MB Cache/DDR4 2133MHz	
UCS-CPU-6132	2.6 GHz 6132/140W 14C/19.25MB Cache/DDR4 2666MHz	
UCS-CPU-6138	2.0 GHz 6138/125W 20C/27.50MB Cache/DDR4 2666MHz	
UCS-CPU-6152	2.1 GHz 6152/140W 22C/30.25MB Cache/DDR4 2666MHz	
UCS-CPU-5118	2.3 GHz 5118/105W 12C/16.50MB Cache/DDR4 2400MHz	
UCS-CPU-5117	2.0 GHz 5117/105W 14C/19.25MB Cache/DDR4 2400MHz	
UCS-CPU-4114	2.2 GHz 4114/85W 10C/13.75MB Cache/DDR4 2400MHz	
UCS-CPU-4110	2.1 GHz 4110/85W 8C/11MB Cache/DDR4 2400MHz	
UCS-CPU-I6262V	Intel 6262V 1.9GHz/135W 24C/ 33MB 3DX DDR4 2400 MHz	
UCS-CPU-I6252	Intel 6252 2.1GHz/150W 24C/35.75MB 3DX DDR4 2933 MHz	
PCIe Adapters		
UCSC-F-FIO-1000PS	UCS 1000GB Fusion ioMemory3 PX Performance line for Rack M4	
N2XX-AQPCI05	Qlogic QLE2562 Dual Port 8Gb Fibre Channel HBA	
UCSC-PCIE-E16002	Emulex LPe16002-M6, 16Gb Fibre Channel HBA with SR Optics	
Boot Drives		
UCS-C3X60-G2SD160	UCSC C3X60 1.6TB Boot SSD (Gen 2)	
UCS-C3K-BSD48K9	UCS C3260 480G SATA SSD Self Encrypted Boot K9	
UCS-S-BSD960K9	UCS S3260 960G SATA SED Boot SSD	
RAID Controllers		
UCSC-C3X60-HBA	UCS CX260 12G SAS Pass through Controller	
PREVIOUS GENERATION S	PREVIOUS GENERATION SERVERS (C3260) OBSOLETE PARTS	
RAID Controllers		

Table 43 EOS/EOL Products (continued)

EOS option PID	Description
UCSC-C3X60-R1GB	UCS C3X60 12G SAS RAID Controller with 1GB cache
UCSC-C3X60-R4GB	UCS C3X60 12G SAS RAID Controller with 4GB cache
UCS-C3K-M4RAID	Cisco UCS C3000 RAID Controller M4 SrvNode w/4G RAID Cache
Enterprise Value	
UCS-S3260-3SSD8	Cisco UCS S3260 Top Load HGST 3X 800GB SSD
Server Nodes	
UCSC-C3X60-SVRN1	Server Node Config 1
UCSC-C3X60-SVRN2	Server Node Config 2
UCSC-C3X60-SVRN3	Server Node Config 3
UCSC-C3X60-SVRN4	Server Node Config 4
UCSC-C3X60-SVRN5	Server Node Config 5
UCSC-C3X60-SVRN6	Server Node Config 6
UCSC-C3X60-SVRN7	Server Node Config 7
Drive Multipacks	
UCSC-C3X60-14HD4	Cisco UCS C3X60 One row of 14x 4TB (Total:56TB) Drives
UCSC-C3X60-28HD4	Cisco UCS C3X60 One row of 28 x 4TB (Total:112TB) Drives
UCSC-C3X60-42HD4	Cisco UCS C3X60 One row of 42x 4TB (Total:168TB) Drives
UCSC-C3X60-56HD4	Cisco UCS C3X60 One row of 56x 4TB (Total:224TB) Drives
UCSC-C3X60-SSD4	Cisco UCS C3X60 one row of 14 drives: 400GB SSD and 4TB Drives
UCSC-C3X60-SSD6	Cisco UCS C3X60 one row of 14 drives: 400GB SSD and 6TB Driv es
8TB Bundles (4Kn)	
UCS-S3260-14HD8	S3260 1row of 8TB (UE10NL-SAS 7200RPM SAS-3 (14Total: 112TB)
UCS-S3260-28HD8	S3260 2row of 8TB (UE10NL-SAS 7200RPM SAS-3 (28Total: 224TB)
UCS-S3260-56HD8	S3260 4row of 8TB (4Kn HGST UE10NL-SAS 7200RPM (56Total: 448TB)
UCS-S3260-42HD8	S3260 3row of 8TB (UE10NL-SAS 7200RPM SAS-3 (42Total: 336TB)
UCS-S3260-HD8TB	UCS S3260 8TB NL-SAS 7.2K UE10 with HDD Carrier
10TB Bundles (4Kn)	
UCS-C3K-14HD10	UCS S3260 1 row of 10TB 4Kn NL-SAS drives (14 total) 140TB raw
UCS-C3K-28HD10	UCS S3260 2 rows of 10TB 4Kn NL-SAS drives (28 total) 280TB raw
UCS-C3K-42HD10	UCS S3260 3 rows of 10TB 4Kn NL-SAS drives (42 total) 420TB raw
UCS-C3K-56HD10	UCS S3260 4 rows of 10TB 4Kn NL-SAS drives (56 total) 560TB raw
10TB Bundles (512e)	
UCS-C3K-14HD10E	UCS S3260 1 row of 10 TB 512e NL-SAS drives (14 total) 140 TB
UCS-C3K-28HD10E	UCS S3260 2 rows of 10 TB 512e NL-SAS drives (28 total) 280 TB
UCS-C3K-42HD10E	UCS S3260 3 rows of 10 TB 512e NL-SAS drives (42 total) 420 TB
UCS-C3K-56HD10E	UCS S3260 4 rows of 10 TB 512e NL-SAS drives (56 total) 560 TB
Top Load Drive	
UCSC-C3X60-10TB	UCSC C3X60 10 TB 4Kn for Top-Load

Table 43 EOS/EOL Products (continued)

EOS option PID	Description
Drive expansion tray	
Expander Bundle with 4 x 8TB Drives (32TB Total)	
UCS-S3260-EX32T	S3260 HDD Expander with 4x 8TB UE10 7200RPM NL-SAS Drives
UCSC-C3X60-HD4TB	UCS C3X60 4TB NL-SAS 7.2K HDD including C3X60 HDD carrier
UCSC-C3X60-HD6TB	UCS C3X60 6TB 12Gbps NL-SAS 7200RPM HDD w carrier- Top-load
UCS-S3260-8TBRR=	UCS S3260 8TB NL-SAS 7.2K UE10 HDD rear with HDD Carrier

Expander Bundle with 4 x 10TB Drives (40TB Total)

UCS-C3K-EX40T	UCS UCS S3260 Expander with 4 x 10TB 12 Gbps 7200RPM NL-SAS Drives

UCS-C3K-EX4U1	UCS UCS 53260 Expander with 4 x 101B 12 Gbps 7200RPM NL-SAS Drives
Expander Bundle with 4	x 10TB 512e Drives (40TB Total)
UCS-C3K-EX40TE	UCS S3260 Expander 4x 10TB 512e NL-SAS drives 40TB
Drives	
UCS-C3K-10TEM	Cisco UCS C3000 10TB (512e) Top Load
UCS-C3K-10TREM	Cisco UCS C3000 10TB (512e) Rear Load
UCS-S3260-3KSD16	Cisco UCS S3260 Top Load 3X 1.6TB SSD
UCSC-C3X60-10TBRR	UCSC C3X60 10TB 4Kn Drives for Rear-Load
UCSC-C3160-400SSD	UCS C3160 400GB Enterprise Performance 6G SAS SSD
UCS-C3X60-12G0400	UCS C3X60 400GB Enterprise Performance 12G SAS SSD
UCS-C3X60-12G016	UCSC Cisco C3X60 1.6TB SSD
UCS-C3X60-12G240	UCSC S3260 400GB 12Gbps SSD (Gen 2)
UCS-S3260-3SSD4	Cisco UCS S3260 Top Load HGST 3X 400GB SSD
UCS-C3X60-12G280	UCSC S3260 800GB 12Gbps SSD (Gen 2)
UCS-S3260-3SSD32	Cisco UCS S3260 Top Load HGST 3X 3.2TB SSD
UCS-C3K-3XTSSD16	Cisco UCS S3260 Top Load 3X 1.6TB SSD
UCS-C3K-3XTSSD32	Cisco UCS S3260 Top Load 3X 3.2TB SSD
UCS-C3K-3XTSSD4	Cisco UCS S3260 Top Load 3X 400GB SSD
UCS-C3X60-12G2160	UCSC S3260 1.6TB 12Gbps SSD (Gen 2)
UCS-C3K-3XTSSD8	Cisco UCS S3260 Top Load 3X 800GB SSD
UCS-S3260-3SSD16	Cisco UCS S3260 Top Load HGST 3X 1.6TB SSD
UCS-C3K-TSSD4K9	Cisco UCS S3260 400GB 4Kn Self Encrypt SED FIPS140-2 Top Load
UCS-S3260-TSD4K9	Cisco UCS S3260 400GB 4Kn Self Encrypt SED FIPS140-2 Top Load (3X read)
UCS-S-MSD960K9	Cisco UCS S3620 960G SATA SED Boot SSD
UCS-S3260-G3SD24	UCS S3260 240G Boot SSD (Micron 6G SATA)
UCS-S3260-G3SD48	UCS S3260 480G Boot SSD (Micron 6G SATA)
UCS-S3260-NVM432	Cisco UCS S3260 3.2TB NVMe SSD for M5 Node(SN 200)
UCS-S3260-NVG210	UCS S3260 M5/SIOC 1TB NVMe (no Sled)
UCS-S3260-NVG220	UCS S3260 M5/SIOC 2TB NVMe (no Sled)
UCS-S3260-NVM416	Cisco UCS S3260 1.6 TB NVMe SSD for Node(SN 200)
UCS-S3260-NVM464	Cisco UCS S3260 6.4 TB NVMe SSD for Node(SN 200)

Table 43 EOS/EOL Products (continued)

EOS option PID	Description
UCS-S3260-NVG25	UCS S3260 500G NVMe for M5 Server Node based on Intel 4501
UCS-C3X60-G1SD480	Cisco UCS C3X60 480GB SATA Boot SSD
UCS-C3X60-G2SD48	UCSC C3X60 480 GB Boot SSD (Gen 2)
UCS-S3260-G2SD24	UCS S3260 240GB Boot SATA Drives
UCSC-C3X60-12SSD	UCS C3X60 SATA SSD 120GB Enterprise Value
UCS-S3260-NVM48	Cisco UCS S3260 800G NVMe SSD (SN 200)
UCS-S3260-G3SD160	UCS S3260 1.6TB Boot SSD (Micron 6G SATA)
Disk Expansion Tray	
UCSC-C3X60-EX16T	UCS UCS C3X60 Expander with 4 x 4TB 7200RPM NL-SAS Drives
UCSC-C3X60-EX24T	UCS UCS C3X60 Expander with 4x 6TB 12 Gbps 7200RPM NL-SAS Drives
CPUs	
UCS-CPU-E52620B	2.10 GHz E5-2620 v2/80W 6C/15MB Cache/DDR3 1600MHz
UCS-CPU-E52660B	2.20 GHz E5-2660 v2/95W 10C/25MB Cache/DDR3 1866MHz
UCS-CPU-E52695B	2.40 GHz E5-2695 v2/115W 12C/30MB Cache/DDR3 1866MHz
Memory DIMMs	
UCS-MR-1X082RZ-A	8GB DDR3-1866-MHz RDIMM/PC3-14900/dual rank/x4/1.5v
UCS-MR-1X162RZ-A	16GB DDR3-1866-MHz RDIMM/PC3-14900/dual rank/x4/1.5v
Microsoft Windows server	
MSWS-16-ST16C	Windows Server 2016 Standard (16 Cores/2 VMs)
MSWS-16-ST24C	Windows Server 2016 Standard (24 Cores/2 VMs)
MSWS-16-ST16C-NS	Windows Server 2016 Standard (16 Cores/2 VMs) - No Cisco SVC
MSWS-16-ST24C-NS	Windows Server 2016 Standard (24 Cores/2 VMs) - No Cisco SVC
MSWS-16-DC16C	Windows Server 2016 Data Center (16 Cores/Unlimited VMs)
MSWS-16-DC24C	Windows Server 2016 Data Center (24 Cores/Unlimited VMs)
MSWS-16-DC16C-NS	Windows Server 2016 DC (16 Cores/Unlim VMs) - No Cisco SVC
MSWS-16-DC24C-NS	Windows Server 2016 DC (24 Cores/Unlim VMs) - No Cisco SVC
OS Meadia	
MSWS-16-ST16C-RM	Windows Server 2016 Stan (16 Cores/2 VMs) - Recovery Media
MSWS-16-ST24C-RM	Windows Server 2016 Stan (24 Cores/2 VMs) - Recovery Media
MSWS-16-DC16C-RM	Windows Server 2016 DC (16 Cores/Unlim VMs) - Recovery Media
MSWS-16-DC24C-RM	Windows Server 2016 DC (24 Cores/Unlim VMs) - Recovery Media
Operating system SUSE	
SLES-2SUV-1A	SUSE Linux Enterprise Svr (1-2 CPU,Unl VM); 1-Yr Support Req
SLES-2SUV-1S	SUSE Linux Enterprise Svr (1-2 CPU,Unl VM); Prio 1-Yr SnS
SLES-2SUV-3A	SUSE Linux Enterprise Svr (1-2 CPU,Unl VM); 3-Yr Support Req
SLES-2SUV-3S	SUSE Linux Enterprise Svr (1-2 CPU,Unl VM); Prio 3-Yr SnS
SLES-2SUV-5A	SUSE Linux Enterprise Svr (1-2 CPU,Unl VM); 5-Yr Support Req
SLES-2SUV-5S	SUSE Linux Enterprise Svr (1-2 CPU,Unl VM); Prio 5-Yr SnS

TECHNICAL SPECIFICATIONS

Power

The server is available with 1050 W (AC) or 1050 W (DC) power supplies. The power supply specifications are listed in *Table 44* and *Table 45*.

Table 44 Cisco UCS S3260 1050 W (AC) Power Supply Specifications

Description	Specification
Class	RSP2
AC input voltage	200 to 240 VAC nominal (Range: 180 to 264 VAC)
AC input frequency	50 to 60 Hz nominal (Range: 47 to 63 Hz)
Maximum AC input current	8.5 A at 200 VAC
Maximum output power for each power supply	1050 W on main power
	30 W on standby power
Power supply output voltage	Main power: 12 VDC
	Standby power: 12 VDC
Rated output load	Main power: 116.6 DC Amps
	Standby power: 2.5 DC Amps

Table 45 Cisco UCS S3260 1050 W (DC) Power Supply Specifications

Description	Specification
DC Input voltage range	Nominal range: -48 to -60 VDC nominal
	(maximum range: -40 to -72 VDC)
Maximum DC input current	32 A at -40 VDC
Maximum input W	1234 W
Maximum output power per PSU	1050 W on 12 VDC main power
	36 W on 12 VDC standby power
Maximum inrush current	15 A at -72 VDC
Maximum hold-up time	5 ms at 100% load (1050 W main and 36 W standby)
Power supply output voltage	12 VDC
Power supply standby voltage	12 VDC
Efficiency rating	Greater than or equal to 92% at 50% load
Form factor	RSP2
Input connector	3 wire Connector (Molex MINIFIT SR. R/A)

For configuration-specific power specifications, use the Cisco UCS Power Calculator at this URL: http://ucspowercalc.cisco.com.

Environmental

The power specifications for the Cisco UCS S3260 server are listed in *Table 46*.

Table 46 Cisco UCS S3260 Environmental Specifications

Parameter	Minimum
Temperature operating	5°C to 35°C (41°F to 95°F)
Temperature nonoperating	-40° C to 65° C (-40° F to 149° F)
Humidity (RH) operating, non-condensing	10% to 90%
Altitude, operating Derated 1° C for each 305 m	0 m to 3048 m (0 ft to 10,000 ft)
Altitude nonoperating	0 m to 12,192 m (0 ft to 40,000 ft)
Acoustic noise, operating	LWAd 5.4 Bel LpAm 38 dBA

Dimensions and Weight

Table 47 Cisco UCS S3260 Dimensions and Weight

Parameter	Value
Height	6.88 in (174 mm)
Width	17.46 in (444 mm)
Depth	32.00 in (813 mm)
Front Clearance	3 in. (76 mm)
Side Clearance	1 in. (25 mm)
Rear Clearance	6 in. (152 mm)
Weight (maximum configuration without rail kit)	195 lbs (88.45 kg)

Compliance

The regulatory compliance requirements for The Cisco UCS S3260 Storage Server are listed in *Table 48*.

Table 48 Regulatory Compliance Requirements

Parameter	Description
Regulatory Compliance	Products should comply with CE Markings per directives 2004/108/EC and 2006/95/EC
Safety	UL 60950-1 Second Edition CAN/CSA-C22.2 No. 60950-1 Second Edition EN 60950-1 Second Edition IEC 60950-1 Second Edition AS/NZS 60950-1 GB4943 2001
EMC - Emissions	47CFR Part 15 (CFR 47) Class A AS/NZS CISPR22 Class A CISPR22 Class A EN55022 Class A ICES003 Class A VCCI Class A EN61000-3-2 EN61000-3-3 KN22 Class A CNS13438 Class A
EMC - Immunity	EN55024 CISPR24 EN300386 KN24

cisco.

Americas Headquarters Cisco Systems, Inc. San Jose, CA Asia Pacific Headquarters Cisco Systems (USA) Pte. Ltd. Singapore Europe Headquarters

Cisco Systems International BV Amsterdam,

The Netherlands

Cisco has more than 200 offices worldwide. Addresses, phone numbers, and fax numbers are listed on the Cisco Website at www.cisco.com/go/offices.

Cisco and the Cisco Logo are trademarks of Cisco Systems, Inc. and/or its affiliates in the U.S. and other countries. A listing of Cisco's trademarks can be found at www.cisco.com/go/trademarks. Third party trademarks mentioned are the property of their respective owners. The use of the word partner does not imply a partnership relationship between Cisco and any other company. (1005R)